

School Plan for Student Achievement (SPSA) Template

Instructions and requirements for completing the SPSA template may be found in the SPSA Template Instructions.

School Name	County-District-School (CDS) Code	Schoolsite Council (SSC) Approval Date	Local Board Approval Date
Central Union High School	13-63115-1333004	May 22, 2023	June 13, 2023

Purpose and Description

Briefly describe the purpose of this plan (Select from Schoolwide Program, Comprehensive Support and Improvement, Targeted Support and Improvement, or Additional Targeted Support and Improvement)

Schoolwide Program School Description

WE ARE S-P-A-R-T-A!
Socially Conscious
Problem Solvers
Achievers in Academics, Arts, and Extracurricular activities
Responsible
Technologically Literate
Analytical Thinkers

Central Union High School is located in the Imperial Valley in the city of El Centro, a community of 44,158 residents. The United Census Bureau information indicates that 23.7% of the city residents live below the poverty level as compared to a state-wide level of 12.3%. In December 2022, the Bureau of Labor Statistics reported El Centro's unemployment rate as 17.7%, the highest in the country. The Latino population represents more than 85.8% of the residents in the county and 74.9% of the families speak a language other than English at home. Central Union High School represents an increasing variety of ethnic groups with an enrollment of 1,984 students in grades nine through twelve. Over 28.1% of the students are identified as English Learners (ELs) and 10.1% are students identified with a disability. Almost 77% of our students are eligible for free or reduced lunches and their families are considered low-income. The campus reflects the cultural and socioeconomic makeup of the community.

Purpose of the School Plan for Student Achievement:

California Education Code sections 41507, 41572, and 64001 and the federal Elementary and Secondary Education Act (ESEA) require each school to consolidate all school plans for programs funded through the ConApp and ESEA Program Improvement into the School Plan for Student Achievement (SPSA). The SPSA details evidenced-based educational goals and strategies designed to maximize available resources and increase student achievement.

Updated annually to reflect current school data and to coordinate educational services at the school, the SPSA is aligned with Central Union High School District's Local Control Accountability Plan (LCAP). Teams work collaboratively to analyze state and local data in order to develop goals with specific strategies and measurable outcomes that provide supplemental resources and services to support students identified as failing, or most at risk of failing, to meet the state's challenging academic standards. Throughout the year, all community partners have the opportunity to participate through the School Site Council, student Advisory presentations, parent workshops, and staff meetings. During the third quarter of the school year, the most current data is entered into the SPSA, and goals and strategies are revised, eliminated, or added in order to provide data-driven support that will increase student achievement in the upcoming year. After the updated SPSA is reviewed and approved by the School Site Council, it is presented to the public at a scheduled board meeting. When reviews are completed and questions are addressed, the Central Union School Board will have final approval before publishing the plan.

Briefly describe the school's plan for effectively meeting the ESSA requirements in alignment with the Local Control and Accountability Plan and other federal, state, and local programs.

The School Plan for Student Achievement (SPSA) is an action plan to raise the academic performance of all students. California Education Code sections 41507, 41572, and 64001 and the federal Elementary and Secondary Education Act (ESEA) require each school to consolidate all school plans for programs funded through the ConApp and ESEA Program Improvement into the SPSA. The School Plan for Student Achievement is updated to reflect current school data. The approval of the plan is a multi-step process that involves representatives from all community partners. Initially, a team reviews and discusses the current school data, and then the data is presented to the staff and community. After the data review, a team updates the SPSA to reflect the new data. From there, community members review the plan and provide input on the actions.

Central Union High School underwent the WASC accreditation process in the 2017-18 school year. Four areas of focus were identified based on data and stakeholder input in relation to federal, state, and local priorities. These areas of growth include:

- 1. Through the use of a variety of strategies, ensure all students have engaging, rigorous, differentiated learning experiences that require structured student communication, collaboration, critical thinking, and creativity.
- 2. Using data to drive decisions, establish a site-based, systematic process for evaluating and monitoring the effectiveness of the current various instructional and program initiatives.
- Through the use of collaboration with colleagues and district academic coaches, provide targeted support and professional development on instructional strategies that motivate students and provide rigorous learning experiences.
- 4. Through the adoption and implementation of student support programs, ensure that students' socio-emotional and academic needs are proactively identified to maintain positive school culture.

Since this report was developed, the California Dashboard has provided more data to allow the school and stakeholders to reassess and better align with the priorities reflected in our SPSA. Our updated SPSA includes strategies to meet the needs of students that are identified as failing or at most risk of failing to meet the state standards and ensure that all graduates are college and career ready.

CUHS continually analyzes data during site and district collaborative meetings, School Site Council meetings, faculty and staff meetings, department and leadership meetings, parent meetings and workshops, and student feedback sessions. This allows us to ensure that we are aligned with the Local Control and Accountability Plan and continually focus on meeting the needs of all student groups and closing achievement gaps.

Table of Contents

SPSA Title Page	1
Purpose and Description	1
Table of Contents	4
Comprehensive Needs Assessment Components	6
Data Analysis	6
Surveys	6
Classroom Observations	6
Analysis of Current Instructional Program	7
Educational Partner Involvement	15
Resource Inequities	18
School and Student Performance Data	19
Student Enrollment	19
CAASPP Results	22
ELPAC Results	26
Student Population	29
Overall Performance	31
Academic Performance	33
Academic Engagement	39
Conditions & Climate	42
Goals, Strategies, & Proposed Expenditures	44
Goal 1	44
Goal 2	53
Goal 3	59
Goal 4	65
Budget Summary	74
Budget Summary	74
Other Federal, State, and Local Funds	74
Budgeted Funds and Expenditures in this Plan	75
Funds Budgeted to the School by Funding Source	75
Expenditures by Funding Source	75
Expenditures by Budget Reference	75
Expenditures by Budget Reference and Funding Source	75
Expenditures by Goal	76
School Site Council Membership	77
Instructions	78
Instructions: Linked Table of Contents	78

Purpose and Description	79
Educational Partner Involvement	79
Resource Inequities	79
Goals, Strategies, Expenditures, & Annual Review	80
Annual Review	81
Budget Summary	82
Appendix A: Plan Requirements	84
Appendix B:	87
Appendix C: Select State and Federal Programs	89

Comprehensive Needs Assessment Components

Data Analysis

Please refer to the School and Student Performance Data section where an analysis is provided.

Surveys

This section provides a description of surveys (i.e., Student, Parent, Teacher) used during the school-year, and a summary of results from the survey(s).

The data from the 2022-23 surveys from teachers, parents, students, and educational partners at all site levels identified highlights and areas of need for additional support. The vast majority of parents and students feel that their student has access to after-school tutoring and remediation opportunities, technology to enhance and enrich classroom experiences, and access to rigorous courses to prepare students for post-secondary success. Areas for growth include limited opportunities for support within the school day, the content and instructional practices in math classes, and the need for more engaging and relevant instruction.

Surveys include:

LCAP Parent and Community Survey
CA Healthy Kids Survey
Title I Education Partners Input for Parents/Guardians
CUHSD Dress-Code Survey
Migrant Education Program

As a result, our site will continue to support teachers through comprehensive professional development. Teacher clarity, student learning, and in-class assessments and feedback will be emphasized. The site will also continue to implement staff development activities and add additional services for ELL and Special Education students. Community engagement, LCAP activities, and SPSA activities will continue to be enhanced through our Parent and Community Engagement efforts. Furthermore, supplemental materials will be provided to enhance English Language Development, mathematics, and science. Technology device replacement and instructional diversity using technology will remain priorities in the 2023/2024 school year.

Classroom Observations

This section provides a description of types and frequency of classroom observations conducted during the school-year and a summary of findings.

During the 2022-2023 school year, instructional support coaches and department chairs conducted coaching observations focused on providing feedback regarding effective teaching strategies. Administration teams conducted both coaching and evaluative classroom visits and provided feedback on all six standards identified in the California Standards for the Teaching Profession. CUHS permanent (tenured) staff members were given two formal observations, one announced and one unannounced. First-year probationary teachers were observed three times during the first semester and two times during the second semester. All other probationary teachers were observed two to three times each semester. Regardless of employment status, the administration had the right to add observations beyond the specified number if needed.

Building relationships, connecting content to students' lives, encouraging creativity and risk-taking, and using a variety of instructional strategies that make content accessible to all learners were the pillars of classroom practices in 2022-2023. Additionally, the methods in which technology was used to engage students in the relevant curriculum were observed and supported through increased

access to instructional programs such as Kami, EdPuzzle, PearDeck, Quizizz, and Google Workspace. Administration and instructional coaches were invited into the classrooms to observe students as they were working through projects and assignments with teachers. During these non-evaluative observations, teachers were observed utilizing traditional and technology-based tools to facilitate both independent and collaborative activities.

Teachers provided evidence that they were emailing, calling, or communicating in other ways with parents (Remind and Parent Square are two examples). One area that many of our teachers struggled with was in the area of creating common summative assessments to data on what students truly needed remediation or help with.

Professional Learning at Central Union High School, supported by the Instructional Support Team of Instructional Coaches, continues to center around technological tools that best support student engagement and data collection. Analysis and use of data to determine the effectiveness of instruction and increase student achievement continues to be an area of growth.

Analysis of Current Instructional Program

The following statements are derived from the Elementary and Secondary Education Act (ESEA) of 1965 and Essential Program Components (EPCs). In conjunction with the needs assessments, these categories may be used to discuss and develop critical findings that characterize current instructional practice for numerically significant subgroups as well as individual students who are:

- Not meeting performance goals
- Meeting performance goals
- Exceeding performance goals

Discussion of each of these statements should result in succinct and focused findings based on verifiable facts. Avoid vague or general descriptions. Each successive school plan should examine the status of these findings and note progress made. Special consideration should be given to any practices, policies, or procedures found to be noncompliant through ongoing monitoring of categorical programs.

Standards, Assessment, and Accountability

Use of state and local assessments to modify instruction and improve student achievement (ESEA) Central Union High School uses CAASPP, ELPAC, California Science Test (CAST), and course assessments embedded within the curriculum to modify instruction and improve student achievement.

In addition, Central Union High School offers rich and varied courses and pathways. Our focus is to ensure all students are college and career ready, thus, continuing to increase our graduation rate.

Through monthly collaborative meetings, teachers, and leadership teams work hand-in-hand to share and implement best practices, strategies, and common assessment results. In addition, pull-out sessions and summer institutes are conducted by instructional coaches in which 21st Century tools and strategies are shared with teachers.

Use of data to monitor student progress on curriculum-embedded assessments and modify instruction (EPC)

Throughout the school year, the preceding year's CAASPP data is utilized evaluate the effectiveness of school-wide instruction.

Monthly department, content team, and district collaborative meetings are held in order to analyze formal and informal assessments, which provide significant insight into students' progress, curriculum effectiveness, and teaching strategies. Curriculum-based assessment guide content team discussions and allow progress monitoring of English Learners. Instructional decisions and modifications are made as we consider data from formative assessments, including classroom assessments, district common assessments, and data through DNA reports.

Staffing and Professional Development

Status of meeting requirements for highly qualified staff (ESEA)

All CUHS teachers are fully credentialed and appropriately assigned and share the belief that all students can and will learn. Staff members demonstrate high expectations for all students, and district and site-level administrators establish, support, and strengthen collaborative teams that work toward common student achievement goals.

Sufficiency of credentialed teachers and teacher professional development (e.g., access to instructional materials training on SBE-adopted instructional materials) (EPC)

Fully credentialed teachers were assigned to all CUHS classrooms during the 2022-2023 school year. Recognizing that the educational landscape is everchanging, ongoing professional development aligned with the California Common Core State Standards in ELA, Math, ELD, NGSS, and Technology strengthens teachers' instructional wheelhouse in the quest to improve student outcomes and close the achievement gap for disadvantaged students.

Staff is encouraged to self-reflect to identify their own professional needs, and funding is set aside to encourage and support ongoing professional development. Even though more than fifty off-campus professional development workshops and conferences were attended by staff, faculty, and administrators over the course of the school year, ongoing campus-wide professional development and learning is a priority for Central Union High School. Diverse topics for three full days of professional learning for all teachers before the first day of classes in August included: Integrated Strategies for ELL, Google Classroom, Technology for Differentiation, Supporting Students with IEPs and 504s, and many others.

Fourteen early-release Wednesdays provide dedicated time for professional development and content collaboration. Days rotate between site content team collaboration and district department and content collaboration. During these meetings, data is used to improve teaching strategies and assess the curriculum for gaps and/or revisions. Additionally, Site faculty meetings are held one Thursday per month (September through May) after school. During this time, focus on strategies for increasing student achievement, working with learners impacted by trauma, and meeting the local, state, and national requirements for "at promise" populations (ELD, ESS, Foster/Homeless, etc.) are presented, analyzed, and practiced.

Alignment of staff development to content standards, assessed student performance, and professional needs (ESEA)

Staff development has been aligned to content standards and assessed student performance, as well as individual professional needs through the following means: Next Generation Science Standards (NGSS), National Council of Teachers of Mathematics (NCTM), Beginning Teacher Support and Assessment (BTSA), support for new teachers, and Advancement Via Individual Determination (AVID). Student outcomes (e.g., CAASPP, CAST, ELPAC, AP, SAT, and ACT) are analyzed, and professional development is planned to help teachers grow in the knowledge and skills necessary to increase student achievement and close learning gaps for disadvantaged youth. With coaching support and dedicated time for collaboration, teachers can narrow any skills gaps that they may have and provide instruction that addresses the diverse needs of all learners.

Ongoing instructional assistance and support for teachers (e.g., use of content experts and instructional coaches) (EPC)

The Instructional Support Team (IST) provides targeted support to beginning teachers and ongoing coaching and support for all staff that facilitates the implementation of site-adopted strategies. Content expert department chairs and administrators are also available throughout the year to review classroom practices and offer guidance on effective instructional strategies. Classroom observations, both formal and informal, occur regularly to provide teachers with constructive critical feedback aimed at improving their classroom management and instructional techniques. Ongoing instructional assistance and support for teachers are provided with the use of content experts and instructional coaches. Instructional Coaches offer training, coaching, and feedback in all subject areas while also providing professional learning presentations and workshops. Classroom observations, feedback, and classroom coaching are also being provided to teachers.

Teacher collaboration by grade level (kindergarten through grade eight [K–8]) and department (grades nine through twelve) (EPC)

District and site based content collaboration is scheduled throughout the school year. Teachers plan and reflect on lessons in order to strengthen instruction. Teachers collaborate and plan for instructional alignment between school sites, such as formative/summative assessments, curriculum, and syllabi.

Teaching and Learning

Alignment of curriculum, instruction, and materials to content and performance standards (ESEA)

The CUHD School Board has established curriculum priorities and guidelines for the district. These priorities are based on student needs as determined by demographics, data related to student achievement within the district, and the recommendations of staff, parents/guardians and community members. Additionally, CUHSD provides a continuing program of inservice education to keep certificated staff and the administration updated about curriculum issues, instructional strategies and available instructional materials. All textbooks used at Central Union High School in the core curriculum are aligned to any applicable academic content standards adopted by the State Board of Education (SBE) pursuant to Education Code 60605 and/or Common Core Standards adopted pursuant to Education Code 60605.8. Instructional materials are selected from the state's most recent list of standards-based materials and adopted by the State Board of Education and are accurate, objective, current, and suited to the needs and comprehension of district students at their respective grade levels (Education Code 60045). The district follows the State Board of Education's six-year adoption cycle for core content materials and the eight-year cycle for textbook adoptions in foreign language, visual and performing arts, and health. District textbook review and adoption activities occur the year following the state's adoption.

Adherence to recommended instructional minutes for reading/language arts and mathematics (K–8) (EPC)

All schools in the Central Union High School District adhere to or exceed the recommended instructional minutes for all credit-bearing courses.

Lesson pacing schedule (K–8) and master schedule flexibility for sufficient numbers of intervention courses (EPC)

CUHS master schedule flexibility allows designee to schedule class periods giving consideration to course requirements and curricular demands, availability of school facilities, the age and attention span of students, and legal requirements. Class periods and offerings may be adjusted when appropriate and desirable to support student learning and provide appropriate levels and times of intervention courses.

Availability of standards-based instructional materials appropriate to all student groups (ESEA)

All students are provided with standards-aligned textbooks or instructional materials (may be a digital format) in core subjects for use in the classroom and for access at home. Additionally, standards-based supplementary materials are provided to meet the various learning ability levels of students in a given age group or grade level, to meet the diverse educational needs of students with a language disability in a given age group or grade level, and to meet the diverse educational needs of students reflective of a condition of cultural pluralism.

Use of SBE-adopted and standards-aligned instructional materials, including intervention materials, and for high school students, access to standards-aligned core courses (EPC)

All schools in the Central Union High School District provide for SBE-adopted and standardsaligned instructional materials, including intervention materials, and for high school students, access to standards-aligned core courses.

Opportunity and Equal Educational Access

Services provided by the regular program that enable underperforming students to meet standards (ESEA)

All students, including English Learners and students with disabilities, are grouped heterogeneously in general settings and grouped homogeneously by language levels during English Language Development (ELD) or in accordance with IEP mandates. ELD classes, SAIL, ALAS, TIPS, Math Support, and Advisory classes are embedded in the master schedule to support underperforming students. Additionally, daily tutoring, in-class peer tutors and instructional assistants, after-school and Saturday tutoring, and online 24/7 individualized tutoring are provided.

The Central Union High School District (CUHSD), is committed to ensuring equal, fair, and meaningful access to education services. CUHSD does not discriminate in any education program or educational activity on the basis and/or association with a person or group with one or more of these actual or perceived characteristics of age, ancestry, color, disability, ethnicity, gender, gender identity or expression, genetic information, marital status, medical condition, military or veteran status, national origin, political affiliation, pregnancy and related conditions, race, religion, retaliation, sex (including sexual harassment), sexual orientation, or any other basis prohibited by California state and federal nondiscrimination laws respectively. The Board of Trustees is committed to maintaining an educational environment that is free from harassment. The Board prohibits, at school or at school-sponsored or school-related activities, sexual harassment of students by other students, employees or other persons, at school or at school-sponsored or school-related activities.

Evidence-based educational practices to raise student achievement

Staff have been trained in research based student engagement and instructional educational practices to raise student achievement. Some of these strategies include AVID, Depth and Complexity Icons, RACE and SDAIE strategies. Some of the pedagogy that supports the educational practices include John Hattie and Karin Hess. The effect sizes of various instructional strategies impacting student achievement and Dr. Hess' Cognitive Rigor Matrices were considered when assessing professional development needs.

Parental Engagement Resources available from family, school, district, and community to assist under-achieving students (ESEA)

We work closely with the EL Centro Police Department, Imperial County Behavioral Health Department, Imperial County Office of Education among others. All entities contribute to students' achievement, whether through community service opportunities, mental health services, or civic engagement. All parents/guardians are invited to participate in school activities, councils, and workshops as peer representatives to build relationships, improve communication, and empower parents as partners in their student's education.

Tutoring, school psychologists, nutrition programs, extracurricular acitivities

Parents/guardians have the following opportunities to share their voices and become advocates for their student's education:

- Coffee with the Superintendent- On the first Tuesday of each month, the superintendent
 meets with parents/guardians, and community members at the local Starbucks located on
 the corner of 4th Street and Wake Avenue. Coffee with the superintendent provides the
 opportunity for community members to voice their concerns, ask questions, and provide
 feedback. I
- Parent Workshops On the second week of the month, school sites host parent/guardian
 workshops. Parents/guardians are invited to attend all virtual meetings by special invitation
 via mail, through the student bulletin, home telephone calls, and Parent Square
 communication both in English and Spanish.
- Migrant Parent Meetings Migrant parents/guardians participate in six meetings held throughout the school year to provide parents with the resources needed to support their students achieve the state's challenging academic achievement standards with high-quality curriculum and instruction. Resources available include after-school tutoring, online courses, summer school programs, health services, and the opportunity to participate in the Migrant Speech and Debate Team.
- The English Learner Advisory Committee (ELAC) meetings a group of parents/guardians
 that work with the District Supervisor of Instruction to ensure that the school has programs
 in place to provide English Learners with the necessary opportunities to gain language
 skills and graduate with the skills necessary for college and/or career opportunities.
- School Site Council (SSC) On a monthly basis, School Site Council (SSC) parents elected
 by their peers work with a group of teachers, students, administrators, and interested
 community members to develop and monitor the school's improvement plan. It is a legally
 required decision-making body for any school receiving federal funds.
- LCAP Advisory Committee Parents/guardians meet at least three times per year. During
 the meeting, parents/guardians receive information about the following: the LCAP 8 state
 priority areas as a metric to measure the quality of our educational programs: 8 state
 priorities: 1. Basic Services, 2. Academic Standards, 3. Parent Involvement, 4. Student
 Achievement, 5. Student Engagement, 6 School Climate, 7. Course access, and 8 other
 pupil outcomes such as College and career indicators; six LCAP goals; allocations of funds
 for the school year. Based on this information and the needs assessment data,
 parents/guardians provide input/feedback for the next steps in meeting student needs.
- WASC Focus Groups Parents/guardians play an important role in the implementation of the WASC self-study and review. Parents/guardians participate in the monitoring process and evaluation of the school-wide action plan to support learner outcomes and critical learner needs.

Involvement of parents, community representatives, classroom teachers, other school personnel, and students in secondary schools, in the planning, implementation, and evaluation of ConApp programs (5 California Code of Regulations 3932)

Central Union High School has jointly developed with and distributed to parents of participating students a school-parent compact that outlines how parents, the entire school staff, and students will share the responsibility for improved student academic achievement and the means by which the school and parents will build and develop a partnership to help children achieve the California Common Core State Standards. The compact describes the following items in addition to items added by parents of Title I students. The school's responsibility to provide high-quality curriculum and instruction. The parents' responsibility to support their children's learning. The importance of ongoing communication between parents and teachers through, at a minimum, annual conferences, reports on student progress, access to staff, opportunities to volunteer and participate in and observe the educational program. The accessibility, to the extent practicable, to provide full opportunities for the participation of parents with limited English proficiency, parents with disabilities, and parents of migratory students including providing information and school reports in a formal and, to the extent practicable, in a language parents of Title I students understand. In addition, parents and community members participate and are invited to conferences, School Site Council Meetings, School social events where we discuss school happenings and events. Together we plan and analyze the effectiveness of current plans to monitor student progress. We assess needs, and address those needs by creating an action plan and allocating appropriate funds.

<u>Funding</u>

Services provided by categorical funds that enable underperforming students to meet standards (ESEA)

Central Union High School District reserves at least one percent of its allocation to carry out the following parent and family engagement opportunities: California Association for Bilingual Education Conference (CABE) School Site Council, ELAC, and Migrant committees are encouraged to attend and learn about activities which focus on evidence-based strategies for more effective parental involvement. Parents/Guardians peer representatives in these committees represent and are the voice in revising the parent and family engagement policy. Materials and resources necessary to help parents/guardians work with their children to improve their children's achievement. Monthly-Parent Workshops where parents/guardians are invited to attend all virtual meetings by special invitation in the mail, through the student bulletin, home telephone calls, and AERIES communication both in English and Spanish. In addition, Central Union High School employs many programs to provide services to our under-performing students. One of these is the Agile Minds math program to augment the regular program to help under-performing students to meet standards and to help accelerate students who are performing at grade level in math. We also purchase supplemental material which includes interventions, for ELA, ELD, and Math.

Fiscal support (EPC)

Based on these demographics, the vast majority of CUHSD's LCAP expenditures are aimed at improving the educational experiences of low-income pupils, English Learners, Redesignated Fluent English Proficient Pupils, and foster youth by enhancing the comprehensive services that are necessary for such students to succeed both socially and academically and to develop the skills required for college and career readiness. The services are intended to be implemented on either a districtwide or schoolwide basis. As promoted by the federal Title I program design (described in the following paragraph) and corroborated by scholarly research, a "schoolwide" approach is a proven strategy for educational agencies such as CUHSD, where the majority of students and families are subject to the impacts of poverty, language barriers, and/or migratory lifestyle. While districtwide expenditures are available broadly, the services are principally directed towards and are largely proven effective in addressing the needs of unduplicated students. Many students who are not included in an unduplicated category do not require, and therefore choose not to avail themselves of these services. At the same time, strategic placement and outreach efforts help ensure that our neediest students access the resources and support services that are available to them.

As described on the California Department of Education website: A schoolwide program (SWP) is a comprehensive reform strategy designed to upgrade the entire educational program in a Title I school; its primary goal is to ensure that all students, particularly those who are low-achieving, demonstrate proficient and advanced levels of achievement on State academic achievement standards. The schoolwide approach is based on the premise that comprehensive reform strategies rather than separate, add-on services are most effective in raising academic achievement for the lowest achieving students in a school. A well-designed and implemented SWP touches on all aspects of the school's operation and offers an appropriate option for high-poverty schools seeking to improve achievement for all students, particularly the lowest-achieving. All in all, the Central Union High School District provides each school site with a complete budget and provides each school with LCAP, Title II, Title III and Title IV funds support for academic and intervention needs.

Educational Partner Involvement

How, when, and with whom did the school consult as part of the planning process for this SPSA/Annual Review and Update?

Involvement Process for the SPSA and Annual Review and Update

California Education Code sections 41507, 41572, and 64001 and the federal Elementary and Secondary Education Act (ESEA) require each school to consolidate all school plans for programs funded through the ConApp and ESEA Program Improvement into the SPSA. The School Plan for Student Achievement is updated to reflect current school data. The approval of the plan is a multistep process that involves representatives from stakeholder groups. Initially, a team reviews and discusses the current school data, and then the data is presented to the staff and community. After the data review, a team updates the SPSA to reflect the new data. From there, community members review the plan and provide input on the actions.

Central Union High School utilizes a cycle of continuous improvement, an ongoing evaluation process that seeks feedback and adjusts strategies and practices according to student needs. The Site Council members include site administrators, certificated and classified staff, parents, students, and community members. Members participate in monthly meetings and are responsible for reviewing

and evaluating the SPSA based on measurable outcomes that can be qualified in order to plan the subsequent year's budget and goals. The principal plays an important role in this process as he is

responsible for overseeing the implementation of the SPSA and provides guidance regarding district policy and other requirements.

Parent, student, and teacher involvement is critical for students to achieve academic success. Throughout the 2022-2023 school year, the following community meetings were held in which input from community members was incorporated into the planning process for this SPSA Annual Review and Update:

VIRTUAL School Site Council Meetings:

September 12, 2022

The School Site Council meeting was held to provide training to elected school site council members, including its role, a review of by-laws, an SPSA and expenditures overview, and the election of officers.

November 7, 2022

The School Site Council reviewed bylaws and officer election procedures, analyzed current student achievement data, became familiar with AVID, and learned of programs and technology available through our school library.

January 23, 2023

The School Site Council elected Mr. Medeiros as Chairperson, Ms. Plancarte as Vice-Chairperson, and Elisa Alba-Lucero as Secretary. Reading Plus growth data was analyzed and the Council reviewed and approved the Comprehensive School Safety Plan.

February 27, 2023

The School Site Council reviewed the SARC and feedback received from students regarding tutoring, safety, and course concerns, and the Title I Parent Involvement and Family Engagement Policy/Teacher-Student-Parent Compact was reviewed with a request for recommendations for increasing parent engagement.

March 28, 2023

The School Site Council discussed technology and learning platforms available for increasing academic engagement and the availability of personal devices and WiFi access as well as opportunities for Summer School credit recovery, both online and face-to-face. SPSA goals related to the 2024 WASC visit were discussed and parent and family engagement strategies were proposed.

April 24, 2023

The School Site Council heard from AVID students regarding the benefits of a recent college visit to UCLA with a request to continue to provide funding for these opportunities and rviewed the proposed 2023-2024 SPSA goals and the implementation process.

May 22, 2023

The School Site Council meeting was held to approve the proposed 2023-2024 SPSA and budget.

District English Learner Advisory Committee and Site-Based English Learner Advisory Committee Meetings:

Parent Meetings are held at the site and as a district five times per year. The meeting dates and locations are as follows:

DELAC - July 28, 2022: Parent Training and Review of Con App and LCAP Funding, Parent Portal Training, DELAC Member Election, Review of Parent Manual, Parent Training for Summative ELPAC and Student Redesignation Criteria

ELAC - November 1, 2022: Review of EL Program Goals and Redesignation Criteria, Parent Training on Data for English Learner Program and Annual Parent Notifications, Training for Additional Parent Resources. ELAC Parent Representative Election

ELAC - January 24, 2023: Parent Training for Graduation Requirements and A-G with Counselor, Parent Training and Review of LCFF Funding and Input, Parent Training for Summative ELPAC Testing and Score Notification, Review of Parent Portal and Redesignation Criteria.

ELAC - March 21, 2023: Review of Summative ELPAC Testing and Updates to Parents, Parent Training for California State Seal of Biliteracy and Information for this Year, Review of Summer School Information and Dates, Parent Discussion and Input for LCAP Planning

DELAC - May 25, 2023: Review LCFF and LCAP Funding Information with Parents, Review Redesignation Criteria and Summer School Offerings, Conduct Parent Survey of Priorities for Services and Needs, Calendar for Upcoming School Year Meetings

VIRTUAL and Face-to-Face Title I and LCAP Community Engagement Meetings:

Title I Night - November 9, 2022: Shared resources available and provided parents rights under Title I Parent Engagement Policy. Home-School Compact and CUHSD Parent Involvement Policy. LCAP Community Engagement meetings: November 15 (Survey), April 6 (Survey), April 10 (Survey)

LCAP Student Engagement meetings: February 8, 10, 15, and 16

Community Engagement Meetings:

August 24, 2022

Back to School Night/Open House (Face-to-Face) - Parents had an opportunity to meet teachers and discover interventions embedded within our classrooms.

September 14, 2022

Wake Cup Spartan Parents (Virtual) - Parent Portal - Learn how to access the AERIES Portal to check for missing assignments and student grade book

September 21, 2022

Superintendent's Introduction and Presentation (Face-to-Face) - Introduction of the new superintendent and information about district goals, practices, and student outcomes September 20, 2022

Access to Higher Education (Virtual) - Learn the skills and tools to help support students in the postsecondary education admissions process

October 13, 2022

Dress Code Survey (Virtual) - Collect community member feedback on current practices and identify members interested in participating in a policy review

October 13, 2022

Wake Cup Spartan Parents - Learn about the after-school student activities available for all students.

November 10, 2022

Wake Cup Parent workshop to learn about the resources available to all stakeholders by our Social Emotional Learning Team.

February 2, 2023

Paper.Com (Face-to-Face) - Access and utilization of 24/7 online tutoring service

February 8, 2023

Wake Cup Spartan Parents (Virtual) Road to College - Career Technical Education pathways February 9, 2023

Drug Awareness and Preventatives (Face-to-Face) - Current trends, youth behavior, and starting the conversation

February 28, 2023

Road to Wisdom (Face to Face) - Fentanyl information workshop

March 8, 2023

Wake Cup Spartan Parents (Virtual)- Healthy Choices presented by Behavioral Health Nutritionist.

April 24, 2023

Counseling Parent Workshop (Face-to-Face) - How to access student support during the summer (community resources, parent survey)

May 22, 2023

Parent University Completers Celebration (Face-to-Face) - Recognize parents and community members who completed one or more classes offered by Fresno State University May 25, 2023

Counseling Incoming Freshmen Parent Night - Communication, technology, counseling, extracurricular activities, athletics

In the months of January, February, and March, virtual Feeder School Visits were conducted by Administration, Counselors, and Program Coordinators

During the face-to-face visits to feeder schoolss information regarding courses, pathways, mathematics placement, and summer school dates was provided to our incoming 9th graders. In addition, all feeder schools visited our campus to explore CTE pathways and begin discussing specific postsecondary goals.

Resource Inequities

Briefly identify and describe any resource inequities identified as a result of the required needs assessment, as applicable.

The comprehensive needs assessment involved examining data from the California School Dashboard; district assessments/benchmarks, and conversations with the School Site Council (SSC), English Language Advisory Committee (ELAC), and other stakeholders. No resource inequities were identified; however, growth areas have been identified as follows:

- 1. Through the use of a variety of strategies, the school needs to ensure all students have engaging, rigorous, differentiated learning experiences that require structured student communication, collaboration, critical thinking, and creativity.
- 2. Using data to drive decisions, the school needs to establish a site-based, systematic process for evaluating and monitoring the effectiveness of the current various instructional and program initiatives.
- 3. Through the use of collaboration with colleagues and district academic coaches, the school needs to provide targeted support and professional development on instructional strategies that motivate students and provide rigorous learning experiences.
- 4. Through the adoption and implementation of student support programs, the school needs to ensure that students' socio-emotional and academic needs are proactively identified to maintain positive school culture.

Student Enrollment Enrollment By Student Group

Student Enrollment by Subgroup											
.	Per	cent of Enrolli	ment	Number of Students							
Student Group	20-21	21-22	22-23	20-21	21-22	22-23					
American Indian	0.3%	0.26%	0.2%	5	5	4					
African American	0.8%	0.73%	0.92%	15	14	18					
Asian	0.4%	0.42%	0.46%	7	8	9					
Filipino	0.1%	0.10%	0.15% 2		2	3					
Hispanic/Latino	96.2%	96.11%	95.45%	1,909	1852	1868					
Pacific Islander	0.1%	0%	0%	1	0	0					
White	1.9%	2.18%	2.35%	37	42	46					
Multiple/No Response	0.3%	0.10%	0.31%	6	2	6					
		To	tal Enrollment	1,984	1927	1957					

Student Enrollment Enrollment By Grade Level

Student Enrollment by Grade Level											
Out de	Number of Students										
Grade	20-21	21-22	22-23								
Grade 9	623	623	578								
Grade 10	499	510	526								
Grade 11	411	449	435								
Grade 12	451	345	418								
Total Enrollment	1,984	1,927	1.957								

- 1. Within the three school year comparison, total enrollment has slightly decreased, which follows the nationwide trend following the COVID pandemic.
- Learning loss during the pandemic impacted senior classification (re-classified as juniors) in the 21-22 year.
- Based on these demographics, the vast majority of CUHS's expenditures are aimed at improving the educational experiences of low-income pupils, English Learners, Re-designated Fluent English Proficient Pupils, and foster youth by enhancing the comprehensive services that are necessary for such students to succeed both socially and academically and to develop the skills required for college and career readiness.

 The services are intended to be implemented on a school-wide basis. As promoted by the federal Title I program design and corroborated by scholarly research, a "school-wide" approach is a proven strategy for educational agencies such as CUHS, where the majority of students and families are subject to the impacts of poverty, language barriers, and/or migratory lifestyle. While school-wide expenditures are available broadly, the services are principally directed towards and are largely proven effective in addressing the needs of un-duplicated students. Many students who are not included in an un-duplicated category do not require and therefore choose not to avail themselves of these services. At the same time, strategic placement and outreach efforts help ensure that our neediest students access the resources and support services that are available to them.

Student Enrollment English Learner (EL) Enrollment

English Learner (EL) Enrollment											
Student Chaus	Num	ber of Stud	lents	Percent of Students							
Student Group	20-21	21-22	22-23	20-21	21-22	22-23					
English Learners	557	583	505	28.10%	30.3%	25.8%					
Fluent English Proficient (FEP)	722	719	748	36.4%	37.3%	38.2%					
Reclassified Fluent English Proficient (RFEP)	705	625	704	35.5%	32.4%	36.0%					

- 1. The percentage of ELL students has decreased but is consistent with the years prior to the pandemic. There have been no dramatic changes.
- 2. The percentage of FEP students increased, which may be attributed to ELL students choosing to continue their education in their home countries following the pandemic.
- No significant changes in EL Enrollment have been documented in the last five years. The EL Program is based on the simultaneous model. ELs acquire English and learn grade-level academic content at the same time. The core courses reflect curricular lessons, materials, and teaching strategies that are designed for ELs and are appropriate to the ELs' English proficiency levels. Specially Designed Academic Instruction in English (SDAIE) and primary language instruction are also used to ensure that ELs are mastering grade-level core content state standards. Core courses designed for English learners have the same power standards as those courses designed for English Only students. For example, the power standards in Algebra I Bilingual, Algebra I SB, and general Algebra I are the same. Although SEI courses will be eliminated in the 2023/2024 school year, currently required courses at a particular grade are also offered in bilingual or SEI form, or both. For example, World History is required in the sophomore year. To ensure that ELs have access to the core content in this area, it is delivered in three different modalities: bilingual, SEI (Structured English Immersion), and mainstream. All site teachers are provided with the linguistic levels of all their students including the listening, speaking, reading, and writing levels, as reported by the Summative ELPAC. Teachers then modify their lessons as they deem appropriate to ensure that the students' linguistic levels do not present a barrier to academic achievement. The site teachers and administrative staff review semester data on a course-by-course level to ensure that all students at all different linguistic levels are succeeding. For courses where a disproportionate amount of ELs are not succeeding, teachers work with the Director of Instruction and EL Programs and site administration to adjust teaching methodologies and materials to better suit the needs of the students.

CAASPP Results English Language Arts/Literacy (All Students)

	Overall Participation for All Students												
Grade	# of Stu	udents E	nrolled	# of Students Tested			# of Students with			% of Enrolled Students			
Level	20-21	21-22	22-23	20-21	21-22	22-23	20-21	21-22	22-23	20-21	21-22	22-23	
Grade 11	400	440		291	419		291	419		72.8	95.2		
All Grades	400	440		291	419		291	419		72.8	95.2		

The "% of Enrolled Students Tested" showing in this table is not the same as "Participation Rate" for federal accountability purposes.

	Overall Achievement for All Students														
Grade Mean Scale Score				% Standard			% St	% Standard Met		% Standard Nearly			% Standard Not		
Level	20-21	21-22	22-23	20-21	21-22	22-23	20-21	21-22	22-23	20-21	21-22	22-23	20-21	21-22	22-23
Grade 11	2605.	2600.		25.43	26.73		38.14	31.03		18.90	24.58		17.53	17.66	
All Grades	N/A	N/A	N/A	25.43	26.73		38.14	31.03		18.90	24.58		17.53	17.66	

Reading Demonstrating understanding of literary and non-fictional texts										
	% Above Standard			% At or Near Standard			% Below Standard			
Grade Level	20-21	21-22	22-23	20-21	21-22	22-23	20-21	21-22	22-23	
Grade 11	22.34	23.39		62.54	58.95		15.12	17.66		
All Grades	22.34	23.39		62.54	58.95		15.12	17.66		

Writing Producing clear and purposeful writing										
Grade Level	% Above Standard			% At or Near Standard			% Below Standard			
	20-21	21-22	22-23	20-21	21-22	22-23	20-21	21-22	22-23	
Grade 11	29.76	30.86		50.87	50.96		19.38	18.18		
All Grades	29.76	30.86		50.87	50.96		19.38	18.18		

Listening Demonstrating effective communication skills											
Grade Level	% Above Standard			% At or Near Standard			% Below Standard				
	20-21	21-22	22-23	20-21	21-22	22-23	20-21	21-22	22-23		
Grade 11	11.34	16.95		77.66	72.55		11.00	10.50			
All Grades	11.34	16.95		77.66	72.55		11.00	10.50			

Research/Inquiry Investigating, analyzing, and presenting information										
Out de la cont	% At	ove Stan	dard	% At or Near Standard			% Below Standard			
Grade Level	20-21	21-22	22-23	20-21	21-22	22-23	20-21	21-22	22-23	
Grade 11	32.99	23.39		59.11	64.68		7.90	11.93		
All Grades	32.99	23.39		59.11	64.68		7.90	11.93		

- 1. The 2020-2021 scores may be unreliable due to online learning (March 2020 through June 2021), which resulted in fewer students participating in CAASPP assessments.
- 2. The 2021-2022 data indicates a need for focused learning in reading and analysis.
- 3. The percentage of students exceeding reading, writing, and listening standards increased following online learning.

CAASPP Results Mathematics (All Students)

				Overall	Participa	ation for	All Stude	ents				
Grade # of Students Enrolled # of Students Tested # of Students with % of Enrolled Students												
Level	20-21	21-22	22-23	20-21	21-22	22-23	20-21	21-22	22-23	20-21	21-22	22-23
Grade 11	400	440		286	416		285	416		71.5	94.5	
All Grades	400	440		286	416		285	416		71.5	94.5	

^{*} The "% of Enrolled Students Tested" showing in this table is not the same as "Participation Rate" for federal accountability purposes.

				C	Overall	Achiev	ement	for All	Studer	ıts					
Grade Mean Scale Score % Standard % Standard Met % Standard												Nearly	% St	andard	Not
_	20-21	21-22	22-23	20-21	21-22	22-23	20-21	21-22	22-23	20-21	21-22	22-23	20-21	21-22	22-23
Grade 11	2549.	2534.		6.32	5.77		15.09	12.26		34.74	31.01		43.86	50.96	
All Grades	N/A	N/A	N/A	6.32	5.77		15.09	12.26		34.74	31.01		43.86	50.96	

	Applying		epts & Pr atical con			ures							
% Above Standard % At or Near Standard % Below Standard													
Grade Level	20-21	21-22	22-23	20-21	21-22	22-23	20-21	21-22	22-23				
Grade 11	9.12	7.45		53.68	46.63		37.19	45.91					
All Grades	9.12	7.45		53.68	46.63		37.19	45.91					

Using appropriate		em Solvin I strategie					ical probl	ems						
% Above Standard % At or Near Standard % Below Standard														
Grade Level	20-21	21-22	22-23	20-21	21-22	22-23	20-21	21-22	22-23					
Grade 11	8.42	7.21		69.12	60.34		22.46	32.45						
All Grades	8.42	7.21		69.12	60.34		22.46	32.45						

Demo	onstrating			Reasonir mathem		nclusions							
% Above Standard % At or Near Standard % Below Standard													
Grade Level	20-21	21-22	22-23	20-21	21-22	22-23	20-21	21-22	22-23				
Grade 11	8.07	6.73		69.47	67.31		22.46	25.96					
All Grades	8.07	6.73		69.47	67.31		22.46	25.96					

^{1.} Math data indicates a critical need for program analysis to determine the most appropriate interventions and supports within the classrooms.

Overall decreases in 2020-2021 scores suggest face-to-face learning yields higher student achievement in math.
The number of students at or near the standard indicates a need for adjustments to core (Tier I) instruction.

ELPAC Results

		Nu	mber of	ELPAC Students			ssment Scores		tudents			
Grade		Overall		Ora	ıl Langua	age	Writt	en Lang	uage	-	lumber d dents Te	-
Level	20-21	21-22	22-23	20-21	21-22	22-23	20-21	21-22	22-23	20-21	21-22	22-23
9	1543.4	1555.4		1525.9	1551.7		1560.4	1558.5		194	206	
10	1563.1	1562.6		1551.9	1562.6		1573.8	1562.1		118	138	
11	1549.5	1568.7		1531.2	1570.0		1567.2	1566.9		92	94	
12	1575.2	1580.2		1557.0	1578.5		1592.8	1581.4		53	66	
All Grades	1557.8	1566.7		1541.5	1565.7		1573.5	1567.2		457	504	

		Pe	rcentaç	ge of St	tudents		all Lan	_	ce Lev	el for A	II Stud	ents			
Grade		Level 4	ı		Level 3	}		Level 2			Level 1			al Num Studer	
Level	20-21	21-22	22-23	20-21	21-22	22-23	20-21	21-22	22-23	20-21	21-22	22-23	20-21	21-22	22-23
9	12.37	20.87		41.75	37.86		28.35	26.70		17.53	14.56		194	206	
10	28.81	28.99		29.66	30.43		27.12	21.74		14.41	18.84		118	138	
11	21.74	19.15		28.26	38.30		26.09	27.66		23.91	14.89		92	94	
12	24.53	22.73		39.62	46.97		24.53	18.18		11.32	12.12		53	66	
All Grades	19.91	23.02		35.67	37.10		27.13	24.40		17.29	15.48		457	504	

		Pe	rcentag	ge of St	tudents		ıl Lang ch Perf		ce Leve	el for A	II Stud	ents			
Grade		Level 4	ļ		Level 3	}		Level 2	2		Level 1			al Num Studer	
Level	20-21	21-22	22-23	20-21	21-22	22-23	20-21	21-22	22-23	20-21	21-22	22-23	20-21	21-22	22-23
9	19.59	28.16		40.72	46.60		25.26	11.65		14.43	13.59		194	206	
10	38.98	38.41		27.97	32.61		22.03	15.22		11.02	13.77		118	138	
11	31.52	41.49		30.43	35.11		14.13	14.89		23.91	8.51		92	94	
12	33.96	45.45		39.62	36.36		13.21	7.58		13.21	10.61		53	66	
All Grades	28.67	35.71		35.23	39.29		20.79	12.70		15.32	12.30		457	504	

		Percent	age of S	tudents l	Listen by Doma	ing Dom		_evel for	All Stud	ents		
Grade	Wel	II Develo	ped	Somew	/hat/Mod	lerately	E	Beginnin	g		tal Numb f Studen	17.
Level	20-21											22-23
9	9.79	10.68		71.65	75.73		18.56	13.59		194	206	
10	10.17	9.42		73.73	70.29		16.10	20.29		118	138	
11	4.35	6.38		65.22	72.34		30.43	21.28		92	94	
12	5.66	10.61		77.36	71.21		16.98	18.18		53	66	
All Grades	8.32	9.52		71.55	73.02		20.13	17.46		457	504	

		Percent	age of St	tudents I		ing Dom		_evel for	All Stud	ents		
Grade	Wel	I Develo	ped	Somew	/hat/Mod	lerately	E	Beginnin	g		tal Numb f Studen	
Level	20-21	21-22	22-23	20-21	21-22	20-21	21-22	22-23	20-21	21-22	22-23	
9	44.85	67.96		35.57	18.45		19.59	13.59		194	206	
10	61.86	68.12		27.12	21.01		11.02	10.87		118	138	
11	51.09	74.47		26.09	18.09		22.83	7.45		92	94	
12	62.26	75.76		20.75	16.67		16.98	7.58		53	66	
All Grades	52.52	70.24		29.76	18.85		17.72	10.91		457	504	

		Percent	age of S	tudents l		ng Doma in Perfoi		_evel for	All Stud	ents		
Grade	Wel	I Develo	ped	Somew	/hat/Mod	lerately	E	Beginnin	g		tal Numb f Studen	
Level	20-21											
9	20.62	20.87		49.48	46.12		29.90	33.01		194	206	
10	28.81	28.26		44.92	35.51		26.27	36.23		118	138	
11	10.87	11.70		53.26	50.00		35.87	38.30		92	94	
12	22.64	21.21		52.83	43.94		24.53	34.85		53	66	
All Grades	21.01	21.23		49.45	43.65		29.54	35.12		457	504	

		Percent	age of S	tudents I		ng Doma in Perfoi		_evel for	All Stud	ents			
Grade	Wel	I Develo	ped	Somew	/hat/Mod	lerately	E	Beginnin	g		tal Numb f Studen		
Level	20-21 21-22 22-23 20-21 21-22 22-23 20-21 21-22 22-23 20-21 21-22 22-23												
9	2.58	1.94		78.87	77.18		18.56	20.87		194	206		
10	2.54	4.35		84.75	69.57		12.71	26.09		118	138		
11	20.65	14.89		60.87	69.15		18.48	15.96		92	94		
12	24.53	13.64		66.04	72.73		9.43	13.64		53	66		
All Grades	8.75	6.55		75.27	73.02		15.97	20.44		457	504		

- 1. Speaking and listening skills are areas of strength; therefore, students are able to converse in English but need support using academic language.
- 2. Reading (35.12% beginning) component of the ELAC is the highest area of concern. ELL support classes should be analyzed to ensure differentiation of instruction that meets the needs of all learners.
- 3. Writing data shows a large percentage of students on the cusp of well-developed. Instructional focus on ideas and explanations may benefit these learners.

Student Population

For the past two years, many state and federal accountability requirements were waived or adjusted due to the impact of the COVID-19 pandemic on LEAs, schools, and students. Beginning with the 2021-22 school year, the requirements to hold schools and districts accountable for student outcomes has returned with the release of the 2022 California School Dashboard (Dashboard). The Every Student Succeeds Act is requiring all states to determine schools eligible for support. Similarly, under state law, Assembly Bill (AB) 130, which was signed into law in 2021, mandates the return of the Dashboard using only current year performance data to determine LEAs for support. Therefore, to meet this state requirement, only the 2021-22 school year data will be reported on the 2022 Dashboard for state indicators. (Data for Change [or the difference from prior year] and performance colors will not be reported.)

This section provides information about the school's student population.

2021-22 Student Population				
Total Enrollment	Socioeconomically Disadvantaged	English Learners	Foster Youth	
1,927	76.4	30.3	0.7	
Total Number of Students enrolled in Central Union High School.	Students who are eligible for free or reduced priced meals; or have parents/guardians who did not receive a high school diploma.	Students who are learning to communicate effectively in English, typically requiring instruction in both the English	Students whose well being is the responsibility of a court.	

Language and in their academic

2021-22 Enrollment for All Students/Student Group				
Student Group	Total	Percentage		
English Learners	583	30.3		
Foster Youth	13	0.7		
Homeless	98	5.1		
Socioeconomically Disadvantaged	1,473	76.4		
Students with Disabilities	219	11.4		

courses.

Enrollment by Race/Ethnicity				
Student Group	Total	Percentage		
African American	14	0.7		
American Indian	5	0.3		
Asian	8	0.4		
Filipino	2	0.1		
Hispanic	1,852	96.1		
Two or More Races	2	0.1		
Pacific Islander	0	0		
White	42	2.2		

- 1. 76.4 % of students are socioeconomically disadvantaged and benefit from additional Title I resources.
- 2. Less than 125 of CUHS students are identified as having a disability, which is below the national norm. Dual language difficulties may be impacting identification of qualified students.
- 3. Based on these demographics, the vast majority of CUHS's expenditures are directed toward improving the educational experiences of students at risk of meeting academic standards (e.g., low-income pupils, English Learners, Re-designated Fluent English Proficient Pupils, Students with Disabilities, and Foster Youth) by enhancing the comprehensive services that are necessary for such students to succeed both socially and academically and to develop the skills required for college and career readiness.

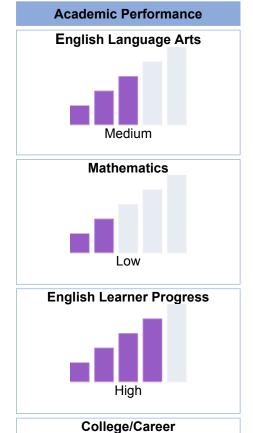
Overall Performance

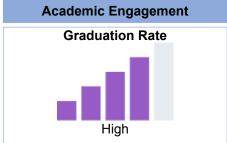
Due to the COVID-19 pandemic, state law allows the 2022 Dashboard to only display the most current year of data (also known as Status). For this year only, performance levels will be reported using one of five Status levels (ranging from Very High, High, Medium, Low, and Very Low) for state measures. Please note that the Status levels associated with the Chronic Absenteeism and Suspension Rate Indicators are reversed (ranging from Very Low, Low, Medium, High, and Very High). Information regarding this year's Dashboard data is available within the Dashboard Communications Toolkit.

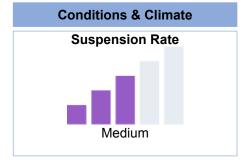
Because performance on state measures is based on current year (i.e., 2021-22) results only for the 2022 Dashboard, the color dials have been replaced with one of five Status levels (ranging from Very High, High, Medium, Low, and Very Low).



2022 Fall Dashboard Overall Performance for All Students







Not Reported in 2022

- 1. Mathematics is a critical area, and additional data analysis and interventions are needed to increase academic achievement.
- 2. Reading, writing, speaking, and listening skills embedded in all content areas need more focus to increase academic achievement schoolwide.
- 3. English learner progress is strong, which indicates the support classes targeted to student language levels supplement instruction and are effective at increasing the students' speaking, reading, listening, and writing skills, and success in regular ELA courses.

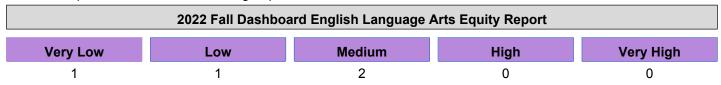
Academic Performance English Language Arts

Due to the COVID-19 pandemic, state law allows the 2022 Dashboard to only display the most current year of data (also known as Status). For this year only, performance levels will be reported using one of five Status levels (ranging from Very High, High, Medium, Low, and Very Low) for state measures. Please note that the Status levels associated with the Chronic Absenteeism and Suspension Rate Indicators are reversed (ranging from Very Low, Low, Medium, High, and Very High). Information regarding this year's Dashboard data is available within the Dashboard Communications Toolkit.

Because performance on state measures is based on current year (i.e., 2021-22) results only for the 2022 Dashboard, the color dials have been replaced with one of five Status levels (ranging from Very High, High, Medium, Low, and Very Low).

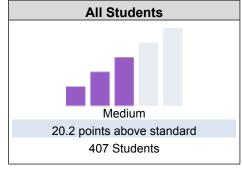



This section provides number of student groups in each level.

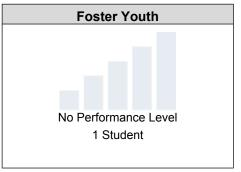


This section provides a view of how well students are meeting grade-level standards on the English Language Arts assessment. This measure is based on student performance on either the Smarter Balanced Summative Assessment or the California Alternate Assessment, which is taken annually by students in grades 3–8 and grade 11.

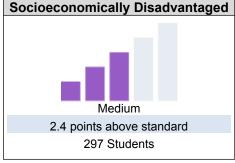
2022 Fall Dashboard English Language Arts Performance for All Students/Student Group

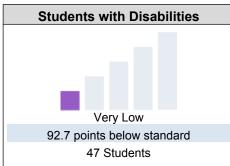




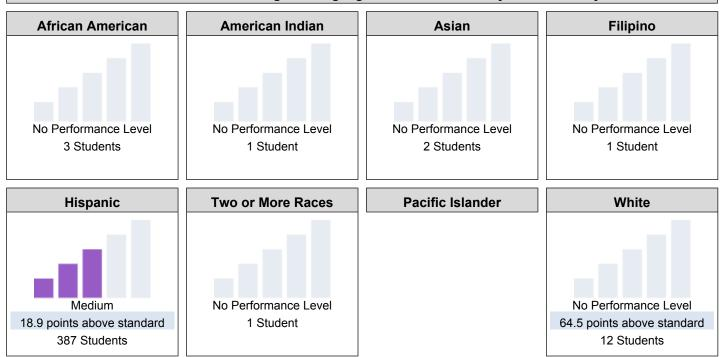








2022 Fall Dashboard English Language Arts Performance by Race/Ethnicity



This section provides additional information on distance from standard for current English learners, prior or Reclassified English learners, and English Only students in English Language Arts.

2022 Fall Dashboard English Language Arts Data Comparisons for English Learners

Current English Learner	Reclassified English Learners	English Only
100.0 points below standard	20.5 points above standard	44.2 points above standard
76 Students	68 Students	128 Students

- 1. Student groups identified as most likely to be at risk of failing need more support in order to increase achievement levels.
- 2. Since 2019, Reclassified English Learners' scores have increased by 11.5 points, and the English Only scores have increased by of 4.9 points, which indicates focus skills and instructional strategies for designated ELL classes benefit all students.
- Achievement for students classified as Current English Learners declined by 9 points following a decline of 18.2 points noted on last year's SPSA. Schoolwide, approximately 42% of these Current English Learners have been in English-speaking schools for more than four years. This may indicate a need for more culturally responsive interventions.

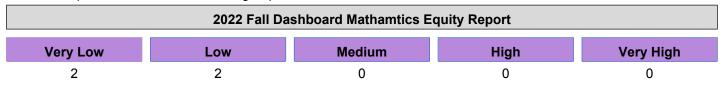
Academic Performance Mathematics

Due to the COVID-19 pandemic, state law allows the 2022 Dashboard to only display the most current year of data (also known as Status). For this year only, performance levels will be reported using one of five Status levels (ranging from Very High, High, Medium, Low, and Very Low) for state measures. Please note that the Status levels associated with the Chronic Absenteeism and Suspension Rate Indicators are reversed (ranging from Very Low, Low, Medium, High, and Very High). Information regarding this year's Dashboard data is available within the Dashboard Communications Toolkit.

Because performance on state measures is based on current year (i.e., 2021-22) results only for the 2022 Dashboard, the color dials have been replaced with one of five Status levels (ranging from Very High, High, Medium, Low, and Very Low).

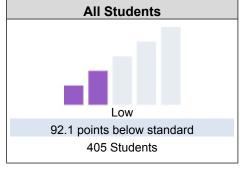



This section provides number of student groups in each level.

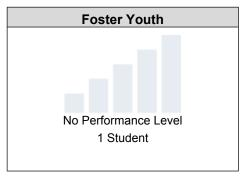


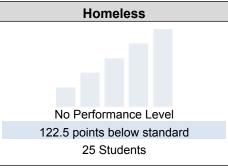
This section provides a view of how well students are meeting grade-level standards on the Mathematics assessment. This measure is based on student performance either on the Smarter Balanced Summative Assessment or the California Alternate Assessment, which is taken annually by students in grades 3–8 and grade 11.

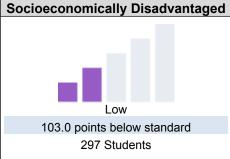
2022 Fall Dashboard Mathematics Performance for All Students/Student Group

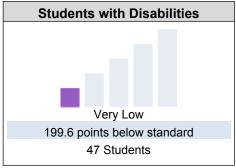















This section provides additional information on distance from standard for current English learners, prior or Reclassified English learners, and English Only students in mathematics

Conclusions based on this data:

386 Students

- 1. Mathematics data indicates an need for embedded math interventions throughout all levels.
- 2. Current English Learners and English Only scores have continued to decrease since 2019/2020.
- 3. Students with disabilities may benefit from targeted support that addresses specific learning needs.


12 Students

Academic Performance English Learner Progress

Due to the COVID-19 pandemic, state law allows the 2022 Dashboard to only display the most current year of data (also known as Status). For this year only, performance levels will be reported using one of five Status levels (ranging from Very High, High, Medium, Low, and Very Low) for state measures. Please note that the Status levels associated with the Chronic Absenteeism and Suspension Rate Indicators are reversed (ranging from Very Low, Low, Medium, High, and Very High). Information regarding this year's Dashboard data is available within the Dashboard Communications Toolkit.

This section provides information on the percentage of current EL students making progress towards English language proficiency or maintaining the highest level.

2022 Fall Dashboard English Learner Progress Indicator



This section provides a view of the percentage of current EL students who progressed at least one ELPI level, maintained ELPI level 4, maintained lower ELPI levels (i.e, levels 1, 2L, 2H, 3L, or 3H), or decreased at least one ELPI Level.

2022 Fall Dashboard Student English Language Acquisition Results

Decreased	Maintained ELPI Level 1,	Maintained	Progressed At Least
One ELPI Level	2L, 2H, 3L, or 3H	ELPI Level 4	One ELPI Level
15.7%	29.1%	6.6%	48.6%

Conclusions based on this data:

- 1. The number of students progressing at least one ELPI level increased by 11.4%.
- 2. The number of students maintaining (showing no measurable improvement) may indicate challenges with standardized tests. Teaching test taking strategies, specifically prompt analysis, may be beneficial.
- 3. The number of students who decreased one ELPI level is 3% lower than last year.

Academic Performance College/Career Report

College/Career data provides information on whether high school students are prepared for success after graduation based on measures like graduation rate, performance on state tests, and college credit courses. College/Career data was not reported in 2022.

Conclusions based on this data:

1. N/A - No data available for 2021/2022 year.

Academic Engagement Chronic Absenteeism

Due to the COVID-19 pandemic, state law allows the 2022 Dashboard to only display the most current year of data (also known as Status). For this year only, performance levels will be reported using one of five Status levels (ranging from Very High, High, Medium, Low, and Very Low) for state measures. Please note that the Status levels associated with the Chronic Absenteeism and Suspension Rate Indicators are reversed (ranging from Very Low, Low, Medium, High, and Very High). Information regarding this year's Dashboard data is available within the Dashboard Communications Toolkit.

Because performance on state measures is based on current year (i.e., 2021-22) results only for the 2022 Dashboard, the color dials have been replaced with one of five Status levels (ranging from Very High, High, Medium, Low, and Very Low).

Very High Lowest Performance	High	Medium	Low	Very Low Highest Performance	
This section provides nur	This section provides number of student groups in each level.				
2022 Fall Dashboard Chronic Absenteeism Equity Report					
Very High	High	Medium	Low	Very Low	
NA	NA	NA	NA	NA	

This section provides information about the percentage of students in kindergarten through grade 8 who are absent 10 percent or more of the instructional days they were enrolled.

2022 Fall Dashboard Chronic Absenteeism for All Students/Student Group						
All Students	All Students English Learners Foster Youth			Foster Youth		
Homeless		Socioeconomically Disadvantaged		Stu	Students with Disabilities	
2022 Fall Dashboard Chronic Absenteeism by Race/Ethnicity						
African American	American Indian		Asian		Filipino	
Hispanic	Two or More Races		Pacific Island	der	White	

Conclusions based on this data:

1. N/A - No data available for reporting year

Academic Engagement Graduation Rate

Due to the COVID-19 pandemic, state law allows the 2022 Dashboard to only display the most current year of data (also known as Status). For this year only, performance levels will be reported using one of five Status levels (ranging from Very High, High, Medium, Low, and Very Low) for state measures. Please note that the Status levels associated with the Chronic Absenteeism and Suspension Rate Indicators are reversed (ranging from Very Low, Low, Medium, High, and Very High). Information regarding this year's Dashboard data is available within the Dashboard Communications Toolkit.

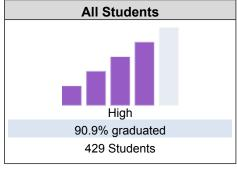


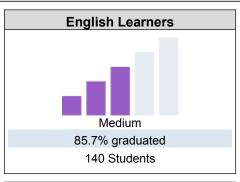
This section provides number of student groups in each level.

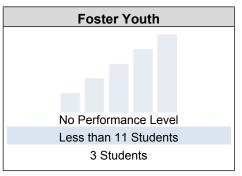
2022 Fall Dashboard Graduation Rate Equity Report				
Very Low	Low	Medium	High	Very High
0	0	2	3	0

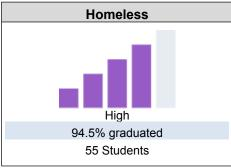
This section provides information about students completing high school, which includes students who receive a standard high school diploma.

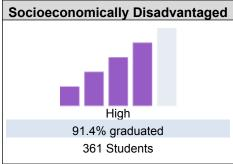
2022 Fall Dashboard Graduation Rate for All Students/Student Group

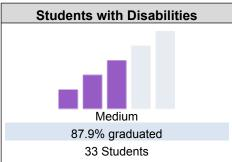




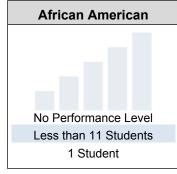


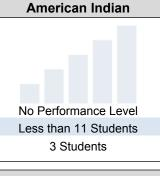


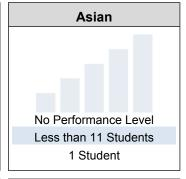




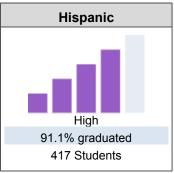
2022 Fall Dashboard Graduation Rate by Race/Ethnicity

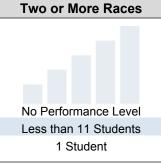















Conclusions based on this data:

- 1. Based on the 2021 Dashboard, the graduation rate for all student groups increased except Students with Disabilities.
- 2. Targeted interventions and support for English Learners and as Students with Disabilities need to be embedded in all courses.
- **3.** Increased graduation rates indicate emphasis on collaboration, common assessments, and diverse instructional strategies has impacted classroom performance.


Conditions & Climate Suspension Rate

Due to the COVID-19 pandemic, state law allows the 2022 Dashboard to only display the most current year of data (also known as Status). For this year only, performance levels will be reported using one of five Status levels (ranging from Very High, High, Medium, Low, and Very Low) for state measures. Please note that the Status levels associated with the Chronic Absenteeism and Suspension Rate Indicators are reversed (ranging from Very Low, Low, Medium, High, and Very High). Information regarding this year's Dashboard data is available within the Dashboard Communications Toolkit.

Because performance on state measures is based on current year (i.e., 2021-22) results only for the 2022 Dashboard, the color dials have been replaced with one of five Status levels (ranging from Very High, High, Medium, Low, and Very Low).



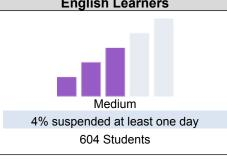
This section provides number of student groups in each level.

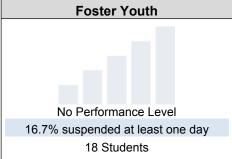


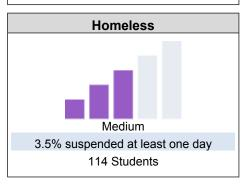
This section provides information about the percentage of students in kindergarten through grade 12 who have been suspended at least once in a given school year. Students who are suspended multiple times are only counted once.

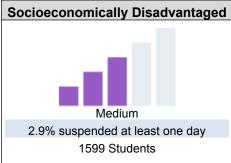
2022 Fall Dashboard Suspension Rate for All Students/Student Group All Students English Learners Foster Youth

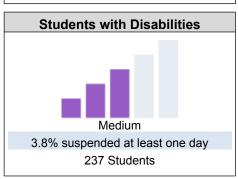
Medium
2.5% suspended at least one day
2064 Students



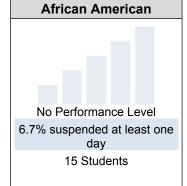









2022 Fall Dashboard Suspension Rate by Race/Ethnicity

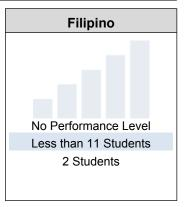


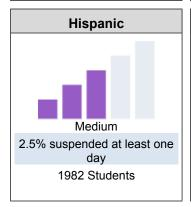


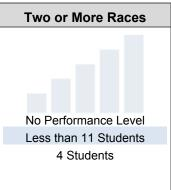


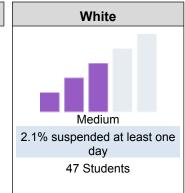
Pacific Islander

Asian









Conclusions based on this data:

- 1. English Learners, Homeless, Students with Disabilities and Socioeconomically disadvantaged are more likely to be suspended than other students.
- 2. The Suspension rate increased from 1.53% in 2019 (no data available for 2020/2021) to 2.47 in 2021/2022, with CUHS suspensions falling below the 3.17 state average.
- **3.** While the percentage of Hispanic students suspended is greater than the percentage of White students, the difference in the number of students in these groups makes that increase negligible.

Goals, Strategies, & Proposed Expenditures

Complete a copy of the following table for each of the school's goals. Duplicate the table as needed.

Goal Subject

Priority 2: Academic Standards; 4: Student Achievement; 5: Student Engagement; 7 Course Access

LEA/LCAP Goal

LCAP Goal #1 - Promote the academic achievement of all students, particularly for low-income, foster youth, and English learner students, by working collaboratively with our school and local community with the purpose of increasing graduation rates and college and career readiness through implementing state standards and a broad course of study.

Goal 1

SPSA GOAL #1 Ensure all students are college and career ready by establishing and implementing rigorous, standards-aligned curricula that require structured student communication, collaboration, critical thinking, and creativity to narrow the performance gap between student subgroups and increase student achievement and graduation rates.

Identified Need

Academic Engagement as measured by the California Department of Education Dashboard (State Graduation Rate - 87.0%):

The graduation rate decreased by 1.6 % with 90.8% of students graduating and receiving a high school diploma.

Academic Performance as measured by the California Department of Education Dashboard English Language Arts (State ELA/CAASPP Score - 47%):

This measure is based on student performance on Smarter Balanced Summative Assessments/CAASPP - 58% Met or Exceeded Standard with no data recorded by the state for the 2020/2021 school year.

Academic Performance as measured by the California Department of Education Dashboard Mathematics (State Mathematics/CAASPP Score - 33%):

This measure is based on student performance on Smarter Balanced Summative Assessments/CAASPP 18% Met or Exceeded Standard with no data recorded by the state for the 2020/2021 school year.

In 2022/2023, 73 freshmen will be reclassified for earning less than 50 credits/2.0 G.P.A.

In 2021/2022, 105 freshmen will be reclassified for earning less than 50 credits/2.0 G.P.A.

In 2020/2021, 167 freshmen will be reclassified for earning less than 50 credits/2.0 G.P.A.

In 2019/2020, 77 freshmen will be reclassified for earning less than 50 credits/2.0 G.P.A.

In 2018/2019, 80 freshmen will be reclassified for earning less than 50 credits/2.0 G.P.A.

Mathematics - Earned an "F"/failed course:

In the Fall semester of 2022/2023, 72 students enrolled in Algebra I and Math Support failed; 60 students enrolled in Algebra II failed; 53 students enrolled in Geometry failed.

In 2021/2022, 145 students enrolled in Algebra I and Math Support failed. 79 students enrolled in Algebra II failed. 276 students enrolled in geometry failed.

In 2020/2021, 120 students enrolled in Algebra I and Math Support failed. 97 Students enrolled in Algebra II failed. 110 students enrolled in geometry failed.

In 2019/2020, 176 students enrolled in Algebra I and Math Support failed. 87 students enrolled in Algebra II failed. 136 students enrolled in geometry failed. (Due to Covid-19 Pandemic, 3rd Quarter Grades were used for 2019-20 data.)

In 2018/2019, 117 students enrolled in Algebra I failed. 64 students enrolled in Algebra II failed. 120 students enrolled in geometry failed.

English - Earned an "F"/failed course:

In the Fall semester of 2022/2023, 40 students enrolled in English 9 failed; 41 students enrolled in English 10 failed; 23 students enrolled in English 11 failed; 0 students enrolled in ERWC (12) failed. In 2021/2022, 37 students enrolled in English 9 failed. 135 students enrolled in English 10 failed. 38 students enrolled in English 11 failed. 43 students enrolled in ERWC failed.

In 2020/2021, 90 students enrolled in English 9 failed. 97 students enrolled in English 10 failed. 60 students enrolled in English 11 failed. 74 students enrolled in ERWC failed.

In 2019/2020, 38 students enrolled in English 9 failed. 78 students enrolled in English 10 failed. 60 students enrolled in English 11 failed. (Due to Covid-19 Pandemic, 3rd Quarter Grades were used for 2019-20 data.)

In 2018/2019, 32 students enrolled in English 9 failed. 41 students enrolled in English 10 failed. 28 students enrolled in English 11 failed.

Annual Measurable Outcomes

Metric/Indicator	Baseline/Actual Outcome	Expected Outcome
CAASPP – Mathematics ALL	17.9% Met or Exceeded	Increase the number of students meeting or exceeding the standard by 15% - 32.9% will meet or exceed the standard.
CAASPP – Mathematics (English Learners)	1.10% met or exceeded	Increase the number of students meeting or exceeding the standard by 15% - 16.1% will meet or exceed the standard.
CAASPP – Mathematics (Socioeconomically Disadvantaged)	14.09 % met or exceeded	Increase the number of students meeting or exceeding the standard by 15% - 29.09% will meet or exceed the standard.
CAASPP – Mathematics (Students with Disabilities)	2.13% met or exceeded	Increase the number of students meeting or exceeding the standard by 15% - 17.13% will meet or exceed the standard.
CAASPP – Mathematics (Homeless)	4.55% met or exceeded	Increase the number of students meeting or exceeding the standard by 15% - 19.55% will meet or exceed the standard.

Metric/Indicator	Baseline/Actual Outcome	Expected Outcome
CAASPP – English Language Arts ALL	57.82% met or exceeded	Increase the number of students meeting or exceeding the standard by 5% - 62.82% will meet or exceed the standard.
CAASPP – English Language Arts (English Language Learners)	1.96% met or exceeded	Increase the number of students meeting or exceeding the standard by 5% - 6.96% will meet or exceed the standard.
CAASPP – English Language Arts (Socioeconomically Disadvantaged)	50.0% met or exceeded	Increase the number of students meeting or exceeding the standard by 5% - 55.0% will meet or exceed the standard.
CAASPP – English Language Arts (Students with Disabilities)	14.29% met or exceeded	Increase the number of students meeting or exceeding the standard by 5% - 19.29% will meet or exceed the standard.
Graduation - ALL Seniors and Reclassified Juniors	90.8% of students graduated and received a high school diploma	Increase the percentage of graduating student by 2% - 92.8% will receive a high school diploma

Complete a copy of the Strategy/Activity table for each of the school's strategies/activities. Duplicate the table, including Proposed Expenditures, as needed.

Strategy/Activity 1

Students to be Served by this Strategy/Activity

(Identify either All Students or one or more specific student groups)

All Students

Strategy/Activity

Strategy 1.1: Implement rigorous, standards-aligned curricula that prepare all students for college and careers.

This strategy includes the equipment, materials, and supplies needed to:

- a. Offer, promote, and support all course offerings necessary for graduation, college preparedness, and career readiness as approved by the CUHSD School Board.
- b. Offer, promote, and support four levels of the AVID program to prepare students who are traditionally underrepresented in higher education (EL, low-income, first-generation graduates, etc.) for success in high school, college, and career.
- 1) Support costs of AVID membership including annual self-study.
- 2) Provide ongoing AVID professional development, including AVID Summer Institute, coordinator training, and site training. (Budgeted under 2.2 Professional Workshops/Collaborations)

- 3) Provide in-class AVID Tutors for Tuesday/Thursday tutorials and Friday notebook checks. (Budgeted under 3.2 In-class Tutoring)
- 4) Promote AVID events including recruitment of incoming freshmen, contract signing, parent appreciation, and end-of-year celebrations (Budgeted under 4.5 Involvement and Engagement).
- 5) Provide materials for the organizational component of AVID (binders, dividers, portfolios, etc.)
- c. Offer, promote, and support Advanced Placement classes that provide a pathway to earn college credit.
- 1) Provide financial support to offset the costs of AP fees for low-income students. (Budgeted under 4.3 Inclusive Services)
- 2) Provide test preparation materials and workshops (8 hours per 11 AP test contents) to increase student achievement on AP exams.
- 3) Support test administration by identifying and funding qualified test proctors. (All Day Substitute Coverage: 15 days x \$175 per day)
- d. Offer, promote, and support dual enrollment classes in accordance with the CCAP agreement with Imperial Valley College (IVC).
- e. Provide foreign language offerings through the use of effective and innovative rigorous courses including virtual and supplemental instructional resources. (Vista Higher Learning \$20,000)
- f. Provide access to effective, innovative, and rigorous courses through the use of technology.
- g. Ensure adopted instructional materials for all content areas are sufficient as determined by current enrollment.

Proposed Expenditures for this Strategy/Activity

List the amount(s) and funding source(s) for the proposed expenditures. Specify the funding source(s) using one or more of the following: LCFF, Federal (if Federal identify the Title and Part, as applicable), Other State, and/or Local.

Amount(s)	Source(s)
5000.00	Title I 5000 AVID Dues and Membership
9025.00	Title I 1000 AVID Self-Study Collaboration, AP Test Tutorials, Substitute Coverage
2111.00	Title I 3000 Benefits
2000.00	Title I 4000 Materials and Supplies
20,000.00	Title I 5000 Foreign Language Supplement

Strategy/Activity 2

Students to be Served by this Strategy/Activity

(Identify either All Students or one or more specific student groups)

At-Risk of Failing (Economically Disadvantaged, Students on IEPs, ELL, Foster Youth, Homeless, Freshmen)

Strategy/Activity

Strategy 1.2: Provide standards-aligned courses to promote achievement in at-risk subgroups.

This strategy includes the equipment, materials, and supplies needed to:

- a. Offer, promote, and support additional math courses during the day to increase achievement in Algebra I and Geometry.
- b. Offer, promote, and support designated ELD and academic language instruction classes (SAIL, ALAS).
- c. Offer, promote, and support specialized coursework for students with IEPs and 504 plans including but not limited to:
- 1) Designated RSP and SDC classes (including but not limited to Acellus \$15,000, Snapwiz \$900, Discovery \$7690, TCI \$10,000))
- 2) TIPs classes to support mainstreamed students
- d. Offer, promote, and support Success 101 course (Get Focused) for all grade 9 students.
- f. Offer, promote, and support summer courses necessary for EL students to meet A-G requirements.
- g. Offer, promote, and support courses to provide embedded support for migrant students. (MAPS Title I Part C Migrant)
- h. Offer, promote, and support elective classes that allow students to explore topics and develop new interests and abilities.

Proposed Expenditures for this Strategy/Activity

List the amount(s) and funding source(s) for the proposed expenditures. Specify the funding source(s) using one or more of the following: LCFF, Federal (if Federal identify the Title and Part, as applicable), Other State, and/or Local.

Amount(s)	Source(s)
3000.00	Title I 4000 Instructional Materials and Supplies
33,590.00	Title I 5000 Support for Specialized Coursework

Strategy/Activity 3

Students to be Served by this Strategy/Activity

(Identify either All Students or one or more specific student groups)

At-Risk of Failing (Economically Disadvantaged, Students on IEPs, ELL, Foster Youth, Homeless, Freshmen)

Strategy/Activity

Strategy 1.3: Provide supplemental resources and services to increase the achievement of at-risk students.

This strategy includes the equipment, materials, and supplies needed to:

- a. Enhance/Supplement Algebra/Geometry curriculum through the implementation of the Agile Mind curriculum purchased June 30, 2022 (\$70,778 Title I) Access to this resource (2022-23 to 2026-27)
- b. Enhance mathematical resources through the use of Ramsey Educational Resources. (Lampo \$500)
- c. Renew NextUp access to the curriculum with adaptable and accessible lessons to support students' learning needs and transition goals as mandated in IEPs. (Transition Curriculum Inc. \$2000)
- d. Renew Don Johnson Reading and Writing for qualifying students to support the schoolwide writing initiative (\$700).
- e. Renew IXL Reading Supplemental Access to support all students on IEPs and 504s in core content areas (support for dyslexic and non-reading students). (Renewed through April 2025)
- f. Coordinate services with ICOE to support the provision of specialized instruction for the hearing impaired, visually impaired, and students with extreme needs.
- g. Provide and support needed related services such as speech therapy and counseling.
- h. In cooperation with Imperial County Behavioral Health, provide the adolescent Habilitative Learning Program (AHLP) for students with emotional/behavioral disturbances.
- h. Implement the Get Focused, Stay Focused program to develop college and career readiness skills beginning in 9th grade. (Academic Innovations LCAP)
- i. Identify, promote, and support technological resources and applications that enhance learning, increase engagement, and bridge learning gaps among student subgroups.
- j. Implement school-wide Reading Plus to develop and improve students' vocabulary, comprehension, endurance, memory, silent reading fluency, and increase their ability to systematically master higher levels across all content areas and close the achievement gap on rigorous state assessments (2yr Site License due 2023/2024 \$45,000).
- k. Renew Scholastic Scope-Researched Based reading and writing strategies to support English language learners, at-risk students, and students on IEPs (Title III \$660 Title I \$700).
- I. Provide opportunities for juniors to prepare for CAASPP by providing in-class training on the use of online test practice resources and scheduling before-school, after-school, and Saturday CAASPP practice workshops (2 hrs per section). (\$1800)

Proposed Expenditures for this Strategy/Activity

List the amount(s) and funding source(s) for the proposed expenditures. Specify the funding source(s) using one or more of the following: LCFF, Federal (if Federal identify the Title and Part, as applicable), Other State, and/or Local.

Amount(s)	Source(s)
1800.00	Title I 1000 CAASPP Test Preparation
421.00	Title I 3000 Benefits
58,900.00	Title I 5000 Licenses/Technology and Subscriptions

660.00	Title III
	5000
	Subscription

Students to be Served by this Strategy/Activity

(Identify either All Students or one or more specific student groups)

All Students

Strategy/Activity

Strategy 1.4: Provide experiences that engage students and promote a vision for college and career.

This strategy includes the equipment, materials, and supplies needed to:

- a. Provide student planners/agendas for all incoming 9th graders and AVID, Migrant, Spartan Senate, ASB, Special Education, Link Crew, and AP students (\$7000).
- b. Provide and support opportunities for unduplicated students to visit community colleges and universities to enhance their understanding of campus life and postsecondary educational opportunities (\$40,000).
- c. Provide and support counselor-facilitated college and career events that increase awareness and understanding of postsecondary opportunities including but not limited to hosting biennial college and career fairs (2022/2023, 2024/2025, 2026/2027, etc.).
- d. Provide and support multiple opportunities for at-risk students to meet as individuals, small groups, and whole groups with counselors who can provide resources and strategies to help students acquire the knowledge, skills, and attitudes needed for postsecondary planning.

Proposed Expenditures for this Strategy/Activity

List the amount(s) and funding source(s) for the proposed expenditures. Specify the funding source(s) using one or more of the following: LCFF, Federal (if Federal identify the Title and Part, as applicable), Other State, and/or Local.

Amount(s)	Source(s)
9,000.00	Title I 4000 Materials and Supplies
40,000.00	Title I 5000 College and University Campus Visits
2000.00	Title I 1000 Substitutes
743.00	Title I 2000 Benefits

Strategy/Activity 5

Students to be Served by this Strategy/Activity

(Identify either All Students or one or more specific student groups)

All Students

Strategy/Activity

Strategy 1.5: Provide materials, supplies, and supplemental learning experiences that eliminate barriers and ensure equitable access to education.

This strategy includes:

- a. Provide and maintain one-to-one electronic devices (including cleaning/sanitization supplies) for students to access digital content and foster critical thinking, creativity, collaboration, and communication while providing an extension to learning and classroom instruction.
- b. Purchase and implement supplemental and core materials to support ELD and content-area bilingual courses.
- c. Provide hands-on classroom resources, manipulatives, and supplies for student use in designated subject areas.
- d. Maintain science lab, including supplies and cleaning resources, to provide the full range of experiences and practices for students.
- e. Identify and provide supplemental learning experiences within the Imperial Valley community that increase student engagement and mastery of Common Core State Standards through hands-on, relevant content exposure. (\$4500)
- f. Purchase science consumables that promote critical thinking, collaboration, organization, and creativity including but not limited to composition books for guided notes, manipulatives, and student presentation pads/posters.
- g. Provide materials and resources needed for participation in Science Fair.
- h. Purchase math consumables, manipulatives, and supplies that support focus standards and increase student achievement.
- i. Purchase and implement supplemental and core materials to increase the academic and emotional development of learners with learning disabilities and diagnoses such as autism and dyslexia.
- j. In cooperation with ICOE and the BorderLink project, facilitate the provision of Internet services for low-income students without in-home Internet access.

Proposed Expenditures for this Strategy/Activity

List the amount(s) and funding source(s) for the proposed expenditures. Specify the funding source(s) using one or more of the following: LCFF, Federal (if Federal identify the Title and Part, as applicable), Other State, and/or Local.

Amount(s)	Source(s)
35,000.00	Title I 4000 Materials and Supplies
4500.00	Title I 5000 Supplemental Experiences
1100.00	Title I 1000 Substitutes

409.00	Title I
	3000
	Benefits

Annual Review

SPSA Year Reviewed: 2022-23

Respond to the following prompts relative to this goal. If the school is in the first year of implementing the goal, an analysis is not required and this section may be deleted.

ANALYSIS

Describe the overall implementation of the strategies/activities and the overall effectiveness of the strategies/activities to achieve the articulated goal.

Actions and services for Goal 1 as stated in the 2022/2023 SPSA were largely implemented as planned. There were no actions/services that did not occur at all, although some were offered on a limited basis as a result of student interest and staffing.

Overall, the strategies/activities were well-received by staff, parents, and students and positively impacted student performance.

Briefly describe any major differences between the intended implementation and/or the budgeted expenditures to implement the strategies/activities to meet the articulated goal.

Algebra I after-school Reteach, Retake, Replace program was implemented after-school and we continued to provide this supplemental resource. Students were provided additional instruction and opportunities to retake assessments and improve. English 9 RRR was was piloted and had positive outcomes.

Describe any changes that will be made to this goal, the annual outcomes, metrics, or strategies/activities to achieve this goal as a result of this analysis. Identify where those changes can be found in the SPSA.

SPSA Goal 1 has been revised to reflect what the needs of the students. SPSA Goal 1 now answers the questions: What do we need our students to learn or be able to do? What resources do STUDENTS need to be able to meet these expectations? Professional development and interventions and remediation will be reflected in SPSA Goals 2 and 3.

Goals, Strategies, & Proposed Expenditures

Complete a copy of the following table for each of the school's goals. Duplicate the table as needed.

Goal Subject

Priority 1: Services; 2: Academic Standards; 4: Student Achievement; 5: Student Engagement

LEA/LCAP Goal

LCAP Goal # 2 - Promote the achievement of all students by preparing teachers to implement state standards by using instructional strategies that support all learners, but especially English learners, Students with exceptional needs, foster youth, and students who are homeless. In order to effectively implement state standards and engage students, instructional technology will be a tool for Instruction.

Goal 2

Utilize district in–service days, minimum Wednesdays, and substitute coverage to establish opportunities for collaboration and professional development that empower teachers to use all available resources and technology to incorporate a variety of systematic, school-wide instructional strategies, assessments, and wrap-around services that include differentiated, targeted support so all students communicate, collaborate, create, and think critically in order to meet the state standards.

Identified Need

To close the achievement gap and guarantee the equity of access to curriculum and instruction, teachers will be supported in the use of diverse, differentiated instructional strategies aligned to daily goals that allow students to master the Common Core State Standards. Unpacking the standards into learning intentions and success criteria, utilizing assessments, and analyzing and responding to student outcomes in a timely manner will be emphasized.

Annual Measurable Outcomes

Metric/Indicator	Baseline/Actual Outcome	Expected Outcome
Semester Report Cards	In 2021/2022, a total of 1992 Fs were posted on student transcripts. In 2022/2023, a total of 1994 Fs were posted on student transcripts.	There will be a 15% decrease in the number of students failing to receive credit in one or more classes at the end of the 2023/2024 school year.
A - G Eligibility	In 2021/2022, 9.8% of students were A-G eligible upon graduation. In 2022/2023 32.9% of students were A-G eligible upon graduation.	Graduate A-G eligibility will increase by 10% as measured by the June 2024 cohort.

Complete a copy of the Strategy/Activity table for each of the school's strategies/activities. Duplicate the table, including Proposed Expenditures, as needed.

Strategy/Activity 1

Students to be Served by this Strategy/Activity

(Identify either All Students or one or more specific student groups)

All Students

Strategy 2.1: Dedicate collaborative time and substitute coverage to allow teachers to increase diversity and application of effective instructional strategies.

This strategy includes the equipment, materials, and supplies needed to:

- a. Provide professional development during the common site and district collaboratives that builds competence and confidence in identifying learning outcomes as expressed by the Common Core State Standards:
- 1) Literacy across all content areas RACE, 3.8, etc.
- 2) Next Generation Science Standards (NGSS) and Argumentation
- 3) New framework alignment for Social Studies and Science teachers
- 4) ELA Reading, Writing, Speaking, and Listening
- 5) Mathematics and Mathematical Mindsets (Jo Boaler)
- 6) Cross-Content Common Core Standards (PE, Health, Arts, World Languages, etc.)
- 7) CAASPP blueprint, question types, DESMOS, etc. Continue to align professional development with CAASPP blueprints.
- b. Provide professional development and supplemental materials and resources that increase teachers' ability to effectively analyze state standards in order to: (Teacher Clarity- \$35,000)
- 1) Identify concepts and skills
- 2) Determine a learning progression
- 3) Communicate learning intentions, language expectations, and relevancy
- 4) Craft success criteria
- 5) Design assessments
- 6) Bridge skill gaps identified through the assessment process
- c. Identify, provide, and support professional development opportunities for observing and learning instructional strategies that motivate and engage all learners.
- d. Provide collaborative time, supplies, and materials to offer school-wide AVID workshops and showcases that highlight effective, research-based instructional strategies designed to increase student engagement and achievement in all content areas.
- e. Provide and support participation in professional development workshops for the utilization of technology to support research-based, effective instructional strategies including backward scaffolding and clear communication of learning goals and success criteria (Teacher Clarity 2.1b).
- f. Schedule and support designated and integrated ELD training via Instructional Coaches and the MOU with ICOE for all teachers to increase the effectiveness in reaching at-risk subgroups.
- g. Collaborate with the IT department to identify and provide updated and innovative teacher and classroom technology for instruction.

Utilize instructional software and applications to support, manage, and improve student learning (e.g., PearDeck, Padlet, Edpuzzle, Google Enterprise, Kami, Edulastic, Pivot Interactives, LAS Links, Edge-ELLevation, TurnItIn, and NewsELA).

Identify and provide new and emerging technological innovations that show strong promise for enhancing instructions and increasing student achievement.

h. Provide and support training in strategies and use of resources that increase the academic and social achievement of at-risk students on IEPs and 504s, and students designated as foster youth, homeless, or low-income.

Proposed Expenditures for this Strategy/Activity

List the amount(s) and funding source(s) for the proposed expenditures. Specify the funding source(s) using one or more of the following: LCFF, Federal (if Federal identify the Title and Part, as applicable), Other State, and/or Local.

Amount(s)	Source(s)
5,000.00	Title II 5000 Teacher Quality
35,600.00	Title I 5000 Subscriptions/Services
3000.00	Title I 1000 Payroll/Substitutes
1100.00	Title I 3000 Payroll/Substitutes
2000.00	Title I 4000 Instructional Materials and Supplies

Students to be Served by this Strategy/Activity

(Identify either All Students or one or more specific student groups)

All Students

Strategy/Activity

Strategy 2.2: Support professional workshops and site/district collaborations that build capacity to review, evaluate/assess, refine, and implement all curricula adopted by the CUHSD School Board.

This strategy includes the equipment, materials, and supplies needed to:

- a. Maintain three instructional coaching positions with an emphasis on Math/Science, ELA/Social Studies, and Technology to support the implementation of researched-based teaching and communication strategies and decrease the achievement gap.
- Instructional Coach to support the implementation of Researched Based teaching strategies to increase the achievement gap with At-Risk student populations, English Language Learners, and Students with Exceptional Needs. (\$55,681 (1000) + \$13,022 (3000) Benefits Title I)
- b. Provide up to 48 hours (average of 16 hours each \$2400 plus benefits) of compensated time for the instructional coaching team to collaborate and plan for in-services and staff development for the upcoming year.
- c. Provide time for curriculum planning, and support additional training and release time when new texts are adopted.
- d. Provide and support collaborative opportunities for instructors to review course (quarterly, semester) outcomes, reflect on the curriculum and instruction, and respond by revising the curriculum, adjusting instructional strategies, and setting specific achievement goals (\$10,000 + benefits).
- e.Provide up to 64 hours of compensated time per collaborative team (maximum of 4 teachers per content team at 8 hours each = 32 hours per semester) to allow teachers to work on curriculum guides, assessments, and instructional units in core and EL content areas (2023/2024 English 9, Algebra II, Chemistry, World History, Health/PE, and ELD). (\$19,200)

- f. Provide opportunities for teachers to participate in reflective instructional rounds led by instructional coaches and/or administrators that focus on implementing diverse teaching strategies (substitutes and materials) (\$3000).
- h. Provide and support professional development for teachers assigned to facilitate college-level advanced placement courses via enrollment in AP by the Sea and/or online conferences and district collaboratives with content-level colleagues (Title II \$7000).
- i. Offer opportunities for staff to participate in grades 9-12 Get Focused Stay Focused professional development sessions in order to evaluate and refine implementation (\$500).

Proposed Expenditures for this Strategy/Activity

List the amount(s) and funding source(s) for the proposed expenditures. Specify the funding source(s) using one or more of the following: LCFF, Federal (if Federal identify the Title and Part, as applicable), Other State, and/or Local.

Amount(s)	Source(s)
81,000.00	Title I 1000 Payroll/Substitutes
17,000.00	Title II 5000 Teacher Quality
22,920.00	Title I 3000 Benefits
500.00	Title I 4000 Materials and Supplies

Strategy/Activity 3

Students to be Served by this Strategy/Activity

(Identify either All Students or one or more specific student groups)

All Students

Strategy/Activity

Strategy 2.3: Utilize assessments that include a variety of DOK levels and accurately evaluate student learning.

This strategy includes the equipment, materials, and supplies needed to:

- a. Provide and support professional development for creating formative assessments that check for understanding of daily learning intentions and allow students to self-assess.
- b. Provide and support professional development for creating common (content area), standards-based formative assessments throughout an instructional unit.
- c. Provide and support professional development for creating standards-based SUMMATIVE assessments that establish mastery of content and skills.
- d. Utilize EADMA/DNA/Illuminate assessment tool to support assessment administration and data collection (\$10,000).

Proposed Expenditures for this Strategy/Activity

List the amount(s) and funding source(s) for the proposed expenditures. Specify the funding source(s) using one or more of the following: LCFF, Federal (if Federal identify the Title and Part, as applicable), Other State, and/or Local.

Source(s)	
Title I	
	ions/Services
5000	ions/Services

Strategy/Activity 4

Students to be Served by this Strategy/Activity

(Identify either All Students or one or more specific student groups)

All Students

Strategy/Activity

Strategy 2.4: Provide instructional resources that enhance instruction, promote differentiation, and help teachers respond to diverse learner needs and interests.

This strategy includes the equipment, materials, and supplies needed to:

- a. Provide hands-on classroom resources and materials that support diverse instructional strategies that motivate students and provide rigorous learning experiences.
- b. Provide instructional materials and equipment to enhance the quality of instruction in Career Technical Education Programs.
- c. Provide instructional materials from Teachers-Pay-Teachers to encourage and support differentiated instruction (limited to \$200 per department).
- d. Purchase and implement supplemental and core materials to support the instruction of ELD and content-area bilingual courses.
- e. Maintain technological supplies and equipment to support classroom instruction (e.g., printers, cartridges, projector bulbs, monitors, and keyboards), with capital and non-capital equipment vetted through the IT department.
- f. Purchase technological resources that ensure access and equity of instruction printers, interactive whiteboards, laptops/iPads, etc. and provide training that allows for full utilization of the resources.

Proposed Expenditures for this Strategy/Activity

List the amount(s) and funding source(s) for the proposed expenditures. Specify the funding source(s) using one or more of the following: LCFF, Federal (if Federal identify the Title and Part, as applicable), Other State, and/or Local.

Amount(s)	Source(s)
28,000.00	Title I 4000

Annual Review

SPSA Year Reviewed: 2022-23

Respond to the following prompts relative to this goal. If the school is in the first year of implementing the goal, an analysis is not required and this section may be deleted.

ANALYSIS

Describe the overall implementation of the strategies/activities and the overall effectiveness of the strategies/activities to achieve the articulated goal.

Actions and services for Goal 2 as stated in the 2022/2023 SPSA were largely implemented as planned. Ongoing professional development and instructional coaching increased teacher capacity and impacted student performance. Focus on non-tenured teachers provided support and growth opportunities, and campus-wide ELD integrated professional development provided tools for differentiation that supported all learners.

Briefly describe any major differences between the intended implementation and/or the budgeted expenditures to implement the strategies/activities to meet the articulated goal.

Providing professional development that begins with student outcomes will shift the focus from do to learning. This requires increasing the budgets for professional development and instructional release time in order to meet our goals for increased student achievement.

Describe any changes that will be made to this goal, the annual outcomes, metrics, or strategies/activities to achieve this goal as a result of this analysis. Identify where those changes can be found in the SPSA.

SPSA Goal 2 has been revised to reflect what the needs of the teachers. SPSA Goal 2 now answers the questions: What strategies will teachers use to facilitate instruction, and how will learning be assessed? What materials, resources, and professional development do teachers need in order to motivate and engage all learners and increase student achievement? Student learning needs are addressed in Goal 1, and analyzing and responding to outcomes is addressed in Goal 3. Goal 4 is engagement and involvement.

Goals, Strategies, & Proposed Expenditures

Complete a copy of the following table for each of the school's goals. Duplicate the table as needed.

Goal Subject

Priority 1: Basic Services; 2: Academic Standards; 4: Student Achievement; 5: Student Engagement; 7: Course Access

LEA/LCAP Goal

LCAP Goal # 3 - Provide an alternative for parents who believe their student needs an alternative setting to the comprehensive, in-person setting at Central Union High School and Southwest High School by opening Mount Signal Virtual Academy (Central Union Virtual Academy) in the Fall of 2021 with a beginning enrollment of 60 students.

Goal 3

Establish a safe and equitable learning environment that uses data to evaluate and monitor instructional effectiveness in order to engage and support all learners - whether advanced, failing, or most at risk of failing to meet challenging state academic standards - and create a vision for postsecondary success.

Identified Need

CAASPP scores have remained consistent for several years with school goals stated in broad terms (e.g. Increase literacy in all classrooms) rather than focusing on skills in need of improvement. Data needs to be data can be collected, stored, managed, and analyzed to determine specific learning needs that will increase achievement rather than addressing generalized topics.

Annual Measurable Outcomes

Metric/Indicator	Baseline/Actual Outcome	Expected Outcome
Frequent Common Assessments - Core Content Areas	End of Quarter Common Assessments are entered on Illuminate.	By the end of the 2023/2024 school year, data will be collected and analyzed for two common assessments per quarter per content team. Evidence of analysis and response to data will be collected.

Complete a copy of the Strategy/Activity table for each of the school's strategies/activities. Duplicate the table, including Proposed Expenditures, as needed.

Strategy/Activity 1

Students to be Served by this Strategy/Activity

(Identify either All Students or one or more specific student groups)

All Students

Strategy/Activity

Strategy 3.1: Provide support and assistance in maintaining student data systems, generating reports, and analyzing data.

This strategy includes the equipment, materials, and supplies needed to:

- a. Provide and support professional development on the use of EADMS/DNA/Illuminate (Title II \$2000)
- 1) To build formative and summative assessments
- 2) To use resulting data to drive/inform guided and focused instruction
- 3) To assess intervention and enrichment needs
- 4) To create RRR assessments to drive guided and focused instruction for failing or at risk of failing students
- b. Provide time for teacher teams to evaluate the validity and reliability of CCSS-aligned assessments, revise assessments as needed, generate performance reports, and support colleagues in using data to inform instruction. (Curriculum and Assessment Teams Hourly + Benefits Title II)
- c. Create and maintain a system for determining the effectiveness and the frequency of student interventions such as in- and out-of-class tutoring and counseling contact. (Title I \$500)
- d. Maintain Program Improvement Resource Teacher (PIRT) for analyzing, disseminating, and monitoring school data for SARC, SPSA and WASC reports and for providing intervention resources that support data-driven and research-based programs and strategies. (Title II \$53,709) e Provide and support data collection, analysis, and presentation training necessary to monitor and evaluate the effectiveness of instructional programs (Reading Plus, Advisory) and initiatives for use during collaborations (e.g., grade monitoring weekly, specific assessments, standards, etc. tutoring hours related to grades, attendance related to grades, etc.). (36 hours per semester) (Title I \$3600)

Proposed Expenditures for this Strategy/Activity

List the amount(s) and funding source(s) for the proposed expenditures. Specify the funding source(s) using one or more of the following: LCFF, Federal (if Federal identify the Title and Part, as applicable), Other State, and/or Local.

Amount(s)	Source(s)
64,709.00	Title II 1000 Payroll/Substitutes
15,134.00	Title II 3000 Benefits
4100.00	Title I 1000 Payroll/Substitutes
959.00	Title I 3000 Benefits

Strategy/Activity 2

Students to be Served by this Strategy/Activity

(Identify either All Students or one or more specific student groups)

All Students

Strategy 3.2: Support students who are failing or most at risk of failing through increased one-to-one and small group instruction both in- and out-of-class.

This strategy includes the equipment, materials, and supplies needed to:

- a. In-class tutoring
- 1) Math tutors for Algebra I and Geometry sections with high numbers of at-risk learners for 35 weeks. (\$14,960)
- 2) AVID-trained college tutors Tuesday/Thursday Tutorials and Friday notebook checks. a week for students. However, they do not have enough tutors to accommodate all the students. To increase capacity, AVID Seniors offer cross-age tutoring for AVID freshmen and sophomores every Tuesday and Thursday. (\$37,851 plus benefits)
- b. After-school tutoring
- 1) Certificated math, English, science, and social studies teachers provide after-school tutoring for specific content areas (five hours per week for 32 weeks to be allocated per department) (\$32,000)
- 2) Cross-age peer tutors provide after-school tutoring four times per week for 35 weeks (2 tutors x 4 hours per week) (\$4340)
- 3) Certificated teachers provide after-school group tutoring (3:30 4:30) in the designated Study Spot (15 hours per week x 33 weeks) (\$24,750)
- 4) Provide snacks for students attending after-school tutoring sessions. (\$20,000)
- c. Provide and support pull-out math and science enrichment during Advisory through identified math and science teachers who have collaboratively planned (up to two hours per week per teacher) lessons that target standards and skills yet to be mastered. (\$18,000)
- d. Train and support teachers and students in the use of Virtual Tutoring (paper.co), which is available 24 hours per day, 7 days per week.

Proposed Expenditures for this Strategy/Activity

List the amount(s) and funding source(s) for the proposed expenditures. Specify the funding source(s) using one or more of the following: LCFF, Federal (if Federal identify the Title and Part, as applicable), Other State, and/or Local.

Amount(s)	Source(s)
131,901.00	Title I 1000 Payroll/Substitutes
30,849.00	Title I 3000 Benefits
20,000.00	Title I 4000 Materials and Supplies

Strategy/Activity 3 Students to be Served by this Strategy/Activity

(Identify either All Students or one or more specific student groups)

At-Risk of Failing (Economically Disadvantaged, Students on IEPs, ELL, Foster Youth, Homeless, Freshmen)

Strategy/Activity

Strategy 3.3: Provide opportunities and support to increase student achievement and A-G eligibility and decrease freshman fail rates.

This strategy includes the equipment, materials, and supplies needed to:

- a. Provide opportunities for students who earned D/F grades to make up credits and/or improve GPA in order to meet graduation and A-G requirements.
- 1) Offer online intervention during the regular school year and during the summer (2 teachers after-school five days per week). (\$17,000)
- 2) Implement the Reteach/Retake/Replace (RRR) grade strategy after school and during the summer to allow struggling students the opportunity to meet the standard(s) and improve grades. (\$7350)
- 3) Provide and support dedicated classes for seniors needing to make up coursework to be eligible for graduation. (\$35,625)
- b.Increase freshman achievement.
- 1) Provide focused summer interventions and instruction for students from feeder schools who failed to meet 8th-grade graduation requirements.
- 2) Utilize pre-assessment during the first three weeks of school to determine the accuracy of math placement.
- 3) Create a freshman community by establishing a team of four teachers (English, Math, Health, Success 101) who meet weekly to analyze data, plan interventions, and communicate weekly with students, parents, guardians, and counselors regarding freshman progress (\$7000)
- c. Identify and implement an after-school program that supports students on IEPs who need to relearn content in order to recover grades and credits. (\$5000)

Proposed Expenditures for this Strategy/Activity

List the amount(s) and funding source(s) for the proposed expenditures. Specify the funding source(s) using one or more of the following: LCFF, Federal (if Federal identify the Title and Part, as applicable), Other State, and/or Local.

Amount(s)	Source(s)
31,350.00	Title I 1000 Payroll/Substitutes
7332.00	Title I 3000 Benefits

Strategy/Activity 4

Students to be Served by this Strategy/Activity

(Identify either All Students or one or more specific student groups)

At-Risk of Failing (Economically Disadvantaged, Students on IEPs, ELL, Foster Youth, Homeless, Freshmen)

Strategy 3.4: Adopt and implement support and intervention strategies that increase student achievement.

This strategy includes the equipment, materials, and supplies needed to:

- a. Implement and monitor a check-in/check-out program for struggling learners. (\$1000)
- b. Maintain increased instructional minutes in the Advisory period to increase student achievement using school-wide ELA and Math programs and strategies.
- 1) Incorporate Reading Plus to improve fluency, comprehension, and critical thinking
- 2) Provide additional instructional support during the Advisory period and through scheduled attendance in the content teacher's classroom.
- 3) Use SEL strategies and activities to increase confidence and self-efficacy. (Link Crew, Counselor Visits)
- c. Utilize Attention2Attendance (A2A) to track school interventions and achievement calls for improved communication, attendance, and achievement. (72 hours per semester) (LCAP)

Proposed Expenditures for this Strategy/Activity

List the amount(s) and funding source(s) for the proposed expenditures. Specify the funding source(s) using one or more of the following: LCFF, Federal (if Federal identify the Title and Part, as applicable), Other State, and/or Local.

Amount(s)	Source(s)
1000.00	Title I 4000
	Materials and Supplies

Annual Review

SPSA Year Reviewed: 2022-23

Respond to the following prompts relative to this goal. If the school is in the first year of implementing the goal, an analysis is not required and this section may be deleted.

ANALYSIS

Describe the overall implementation of the strategies/activities and the overall effectiveness of the strategies/activities to achieve the articulated goal.

Goal 3 as stated in the 2022/2023 SPSA Teachers focused on professional development, which is now addressed primarily in Goal 2. Teachers had numerous opportunities to increase and improve instructional practices through professional development through district in-service days, early release site and district collaborations, and off-site professional development.

Briefly describe any major differences between the intended implementation and/or the budgeted expenditures to implement the strategies/activities to meet the articulated goal.

Last year's Goal was implemented with fidelity. The 2023/2024 budgeted expenditures to implement the Goal 3's response to data strategies are much more substantial than the 2022/2023 school year. Participation/attendance in interventions and grade impact will be monitored for impact and effectiveness.

Describe any changes that will be made to this goal, the annual outcomes, metrics, or strategies/activities to achieve this goal as a result of this analysis. Identify where those changes can be found in the SPSA.

A greater focus on using data to determine the effectiveness of teaching and interventions are found in this new Goal 3.

Goals, Strategies, & Proposed Expenditures

Complete a copy of the following table for each of the school's goals. Duplicate the table as needed.

Goal Subject

Priority 3: Parent Involvement; 5: Student Engagement; 6: School Climate

LEA/LCAP Goal

LCAP Goal # 4 - Create a community school atmosphere that offers wrap-around services for both parents and students and provides a place to come when resource referrals and support are needed both during school hours and afterschool hours. Services will be advertised and offered in a language the parent requests both on social media and the website, and in communication posted and sent home. The community school concept will support students and parents and make them feel like they belong thereby decreasing absenteeism and drop-out rates.

Goal 4

Establish and maintain a positive school culture that effectively supports, communicates, and celebrates students' progress and achievement and increases parent and community awareness, involvement, and access to school and community resources that address students' socio-emotional and academic needs.

Identified Need

There is a need to continue to increase awareness, involvement, and access for all community partners. Parent engagement in schools can promote improve educational outcomes including attendance, grades, and test scores and decrease high risk activities.

Annual Measurable Outcomes

Metric/Indicator

LEA-Wide Parent Survey (Rating of Academic Support and Communication) Baseline/Actual Outcome

2021-2022 Survey: 76% of parents surveyed agreed they are encouraged to share concerns with staff.
2022-2023 Survey: 90.9% of parents surveyed believe support is available for students, and 82.6% agree that their students' feelings matter. Additionally, 89.1% agree that staff treats students with respect.

Expected Outcome

Baseline data to evaluate social-emotional and academic support will be established with a school community survey before September 22, 2023. An action plan based on the results will be developed to address needs, and the survey will be repeated following Spring Break to assess the effectiveness of implemented strategies.

Complete a copy of the Strategy/Activity table for each of the school's strategies/activities. Duplicate the table, including Proposed Expenditures, as needed.

Strategy/Activity 1

Students to be Served by this Strategy/Activity

(Identify either All Students or one or more specific student groups)

All Students

Strategy 4.1: Maintaining the reduced student-to-counselor ratio in order to support the academic and social-emotional learning of all students.

This strategy includes the equipment, materials, and supplies needed to:

- a. Provide resources and professional development counselors need, including but not limited to GFSF, UC, FAFSA, and CASC, that will empower the counseling team to provide interventions that support at-risk students, improve community member engagement, and advance student progress related to college and career readiness.
- b. Use PBIS strategies (e.g., "customer" cards with stickers or punches to indicate counseling contact) to motivate students to develop relationships with counselors and encourage ongoing communication.
- c. Support identified Foster Youth and Homeless Youth students by conducting SSTs at the beginning of each semester.
- 1) MTSS specialist for data collection, assessments, and planning, organizing, and coordinating of academic and/or behavioral interventions.
- 2) Psychologists to assist with assessments, SST meetings, and coordination of services to support the increasing number
- 3) Direct counselor contact within the first month of school.
- d. Support full-time Counselor on Special Assignment (COSA) devoted to intervention, attendance, foster youth, and at-risk/low-income students.
- e. Create a welcoming, inclusive space and provide the resources needed for students to participate in group counseling sessions.
- f. Provide funding for counselors to host Saturday workshops focused on college requirements and enrollment, financial aid, career readiness tools, and post-secondary informational workshops.
- g. Increase counselor support via MTSS specialist to monitor interventions and progress for additional recommendations.

Proposed Expenditures for this Strategy/Activity

List the amount(s) and funding source(s) for the proposed expenditures. Specify the funding source(s) using one or more of the following: LCFF, Federal (if Federal identify the Title and Part, as applicable), Other State, and/or Local.

Amount(s)	Source(s)
6000.00	Title I 4000 Materials and supplies
4000.00	Title I 1000 Payroll/Substitutes
935.00	Title I 3000 Benefits

Strategy/Activity 2

Students to be Served by this Strategy/Activity

(Identify either All Students or one or more specific student groups)

All Students

Strategy/Activity

Strategy 4.2: Establish the library as a community-focused, literacy-rich environment where readers, study groups, and organizations share resources and ideas and learn new skills.

This strategy includes the equipment, materials, and supplies needed to:

- a. Increase and diversify technology access and facilitate opportunities for students to create and perform research tasks. (\$2000)
- b. Utilize PBIS incentives to increase student attendance at library orientation and the use of library resources, and incentivize the meeting of monthly reading challenges. (\$1800)
- c. Purchase current literary material that
- 1) Helps struggling readers meet academic standards through high-interest, appropriately leveled literature.
- 2) Addresses social and cultural issues specific to ELL and disenfranchised student populations
- 3) Supports the academic standards addressed in all content areas. (\$4000)
- d. Provide online access to reading and reference materials.
- 1) EBSCO Periodical Annual renewal (\$1000 Title I)
- 2) Destiny Library Manager Maintenance agreement annual renewal to Follett School Solutions (\$1000 Title I).
- 3) Annual Renewal for Gale Databases: Opposing Viewpoints, Science, US History, World History (Cengage \$4700)
- 4) Cengage hosting fee for electronic books as currently configured (\$100)

Proposed Expenditures for this Strategy/Activity

List the amount(s) and funding source(s) for the proposed expenditures. Specify the funding source(s) using one or more of the following: LCFF, Federal (if Federal identify the Title and Part, as applicable), Other State, and/or Local.

0-----

Amount(s)	Source(s)
7800.00	Title I 4000 Materials and Supplies
6800.00	Title I 5000 Subscriptions/Services

Strategy/Activity 3

Students to be Served by this Strategy/Activity

(Identify either All Students or one or more specific student groups)

All Students

Strategy/Activity

Strategy 4.3: Provide inclusive services that establish appropriate learning environments and opportunities to allow all students to achieve their potential.

This strategy includes the equipment, materials, and supplies needed to:

- a. Provide bus transportation to ensure all students have the opportunity to participate
- 1) Daily late bus transportation for after-school activities and involvement
- 2) Increased bus services to improve attendance by students residing in designated district areas of attendance currently not served
- b. Update the Parent/Student Center by purchasing technology and furniture that provides a functional, yet welcoming environment. (\$3000)
- c. Supplemental Health and Support Services for low-income students
- 1) Supplement operational costs of the Family Resource Center.
- 2) Provide health-related services (e.g., eyeglasses)
- 3) Provide needed medical supplies (e.g., EpiPens, bandages, antiseptics, etc.)
- 4) Purchase hygiene kits for students.
- d. Target Foster Youth and Homeless Student Services
- 1) Collaborate with other Imperial County service agencies to ensure appropriate unduplicated services for FY students.
- 2) Offer supplemental counseling services provided by COSA designed to address the unique needs of foster youth.
- 3) Provide opportunities for foster youth and homeless students to participate in field trips to training agencies, postsecondary campus tours, and content, class, and club high-interest events.
- 4) Fees required for participation in AP or IB, sports, college applications, etc.
- 5) Provide targeted homeless students and family services provided by the district's Homeless Liaison.
- e. Supplemental support for social, emotional, and mental health needs
- 1) Identify and develop an SEL team that works collaboratively (up to 60 hours per year) to plan campus activities and events that focus on the whole child by addressing social, emotional, character, and mindset initiatives. (\$4000)
- 2) Provide access to experiences within the Imperial Valley community designed to teach stress-relief techniques and improve mental health. (\$3000)
- 3) Use the SEL Ambassadors to provide peer support to underclassmen
- a. Purchase Character Strong supplemental materials/curriculum. (\$5500) Title IV
- b. Support the SEL Ambassadors Coordinator by providing professional development and planning/collaboration opportunities (up to 2 coordinators at 60 hours per year). (\$3000) Title IV c. Provide materials, supplies, and incentives for participation and engagement activities. (\$1000) Title IV

Proposed Expenditures for this Strategy/Activity

List the amount(s) and funding source(s) for the proposed expenditures. Specify the funding source(s) using one or more of the following: LCFF, Federal (if Federal identify the Title and Part, as applicable), Other State, and/or Local.

Amount(s)	Source(s)
4000.00	Title I 4000 Materials and Supplies
3000.00	Title IV 1000

	Payroll/Substitutes
702.00	Title IV 3000 Benefits
4000.00	Title I 1000 Payroll/Substitutes
936.00	Title I 3000 Benefits
5500.00	Title IV 5000 Subscriptions/Services

Students to be Served by this Strategy/Activity

(Identify either All Students or one or more specific student groups)

All Students

Strategy/Activity

Strategy 4.4: Facilitate communication with community members (parents, staff, students, business partners, etc.) to provide ongoing, meaningful opportunities for diverse input that increases the efficiency and effectiveness of educational programs and services.

This strategy includes the equipment, materials, and supplies needed to:

- a. Utilize a variety of strategies (e.g., USPS, Aeries Communication/ParentSquare, websites, email, socal media, newsletters, and A2A) to enhance and encourage open and ongoing communication among/between teachers, parents, students, staff, community, and administrators
- b. Provide a variety of planned/advertised opportunities for stakeholders to engage in two-way communication with principals and/or site/district administration including, but not limited to, discussion forums, chat sessions, and topical information meetings.
- c. Conduct school- and district-level stakeholder meetings for the purpose of soliciting and receiving input about reports such as LCAP, SPSA, and WASC accreditation.
- d. Purchase digital signage equipment for better communication of programs and services.
- e. Provide resources and opportunities to train parents and guardians on Parent Portal and Parent Square at registration, through advisory, and during open house.
- f. Host meetings with representatives from feeder districts including administrators, counselors, and teachers.
- g. Participate in meetings with IVC. Continue to develop opportunities for articulated credit and dual enrollment.

Proposed Expenditures for this Strategy/Activity

List the amount(s) and funding source(s) for the proposed expenditures. Specify the funding source(s) using one or more of the following: LCFF, Federal (if Federal identify the Title and Part, as applicable), Other State, and/or Local.

Amount(s)	Source(s)
1500.00	Title I
	4000
	Materials and Supplies: Postage

Students to be Served by this Strategy/Activity

(Identify either All Students or one or more specific student groups)

All Students

Strategy/Activity

Strategy 4.5: Create a sense of belonging by increasing involvement and engagement across campus.

This strategy includes the equipment, materials, supplies, and personnel needed to:

- a. Promote positive student relationships and engagement by
- 1) Publicly recognizing student achievements through on-campus displays, assemblies, incentives, and award celebrations. (\$3000)
- 2) Establish and provide ongoing updates of on-campus information via informational posters, Advisory class announcements, and the school bulletin. (\$1000)
- 3) Use the Link Crew to mentor and advise underclassmen
- a. Support Link Crew Coordinator (2 coordinators at 60 hours per year) by providing professional development training. (\$6000)
- b. Link crew members to attend the Link Crew conference. (\$2000)
- c. Materials, supplies, and incentives for freshman orientation and school connectivity activities
- d. Certificates to acknowledge students in ESLRs We ARE SPARTA.
- b. Update and implement parent involvement plans which include strategies to seek parent input in making decisions for the school district or school site for all students including unduplicated students and students with exceptional needs.
- 1) School Site Council
- 2) Spartan Chat
- 3) WakeCup
- 4) English Learner Advisory Committee (DELAC/ELAC) Meetings
- 5) Parent University Freno State Parent Education
- c. Offer additional parent workshops focused on myriad topics including college and career readiness, school programs, and social/emotional/behavioral issues. (\$2400)
- d. Provide refreshments for events that address the needs and interests of all stakeholders, including but not limited to: (\$1000)
- 1) Open House Celebration
- 2) Back-to-School Night
- 3) Welcome Back Assembly
- 4) Title I Parent Night
- 5) AVID informational and celebratory meetings
- 6) Freshman Family Orientation to educate, promote, and motivate parents/guardians to be better prepared and informed to support student achievement
- 7) Special Programs Showcases
- e. Provide School Site Council Members (2 parents and 2 teachers) the opportunity to participate in the California Association for Bilingual Education (CABE) Parent Engagement Event to increase parent involvement and community engagement.
- f. Promote attendance and monitor absences. (\$1000)

- 1) Maintain Community Liaison position to monitor student absences, make parent contacts, conduct truancy home visits, track and report attendance data, and work cooperatively with administration, attendance clerks, and COSA.
- 2) Provide support personnel to respond to the A2A intervention data via parent phone calls. (LCAP)
- 3) Utilize the automated attendance monitoring system included in the Aeries Communication software.
- 4) Conduct a yearly attendance campaign that includes promotion and recognition of perfect and improved attendance.
- 5) Provide student incentives for good/improved attendance.
- g. Provide team- and culture-building exercises/activities for staff throughout the year. (\$800)

Proposed Expenditures for this Strategy/Activity

List the amount(s) and funding source(s) for the proposed expenditures. Specify the funding source(s) using one or more of the following: LCFF, Federal (if Federal identify the Title and Part, as applicable), Other State, and/or Local.

Amount(s)	Source(s)
6800.00	Title I 4000 Materials and Supplies
2000.00	Title I 5000 Conferences and Travel
8400.00	Title I 1000 Payroll/Substitutes
1965.00	Title I 3000 Benefits

Strategy/Activity 6

Students to be Served by this Strategy/Activity

(Identify either All Students or one or more specific student groups)

All Students

Strategy/Activity

Strategy 4.6: Maintain a safe and effective learning environment that models excellence and encourages participation in academic and extracurricular activities.

This strategy includes the equipment, materials, and supplies needed to:

- a. Create and maintain classrooms and campus grounds that are welcoming and demonstrate pride and a sense of ownership and belonging. (Title I \$2400)
- b. Provide celebratory posters and banners that increase interest in athletics and clubs. (Title I \$1000)
- c. Update building markers to clearly identify campus areas. (Title I \$2000)

Proposed Expenditures for this Strategy/Activity

List the amount(s) and funding source(s) for the proposed expenditures. Specify the funding source(s) using one or more of the following: LCFF, Federal (if Federal identify the Title and Part, as applicable), Other State, and/or Local.

Amount(s)	Source(s)
5400.00	Title I 4000 Materials and Supplies

Annual Review

SPSA Year Reviewed: 2022-23

Respond to the following prompts relative to this goal. If the school is in the first year of implementing the goal, an analysis is not required and this section may be deleted.

ANALYSIS

Describe the overall implementation of the strategies/activities and the overall effectiveness of the strategies/activities to achieve the articulated goal.

It is a continuous effort to increase communication with all community members.

In 2022-2023, a variety of virtual stakeholder meetings were held to inform and gather input regarding LCAP/SPSA goals, actions, and services.

A CTE Parent Night was held to share pathways and course information with parents. Parents were encouraged to talk with their students about courses and enrollment in these courses.

In addition to a school-wide Open House/Meet and Greet, a Freshman Parent meeting was held at the beginning of the year to share information with parents regarding A-G requirements, graduation requirements, CTE pathways, Get Focused curriculum, etc.

An AP Parent Night was held to provide students and parents with updated information regarding Advanced Placement. Parents and students had the opportunity to meet with AP teachers, counselors, and administrators to make informed decisions about course requests.

Link Crew Leaders participated in training to become positive role models and guide freshmen to discover what it takes to be successful during the transition to high school. Link Crew leaders meet with freshmen each week for activities and academic check-ups/encouragement sessions.

Administrative personnel, counselors, and program advisors met with incoming 9th graders at the feeder schools to explain pathways, programs, and graduation requirements and discuss summer school, curriculum changes and math placement.

Briefly describe any major differences between the intended implementation and/or the budgeted expenditures to implement the strategies/activities to meet the articulated goal.

There were no major differences between implementation and expenditures for 2022/2023 SPSA Goal 4 Parent Awareness and Involvement; however, parent engagement/participation continues to be an area of growth.

Describe any changes that will be made to this goal, the annual outcomes, metrics, or strategies/activities to achieve this goal as a result of this analysis. Identify where those changes can be found in the SPSA.

This goal has been changed to focus on the ESSENTIAL QUESTION: How do we create a welcoming environment that celebrates achievement and encourages participation, interaction, and satisfaction with the services and opportunities provided by CUHS?

With the addition of an MTSS specialist for data collection, assessments, and coordination of interventions, communication between students, staff, and parents will be more timely and more specific, thereby increasing positive, productive interactions and opportunities for success.

An SEL Ambassadors team will be implemented to provide peer support to increase engagement of underclassmen who may feel disenfranchised and create a sense of well-being, and belonging. The Character Strong curriculum will be purchased, and the faculty coordinator will work with the student team to plan mini-workshops and activities.

Budget Summary

Complete the table below. Schools may include additional information. Adjust the table as needed. The Budget Summary is required for schools funded through the ConApp, and/or that receive funds from the LEA for Comprehensive Support and Improvement (CSI).

Budget Summary

Description	Amount
Total Funds Provided to the School Through the Consolidated Application	\$53,479.60
Total Federal Funds Provided to the School from the LEA for CSI	\$0
Total Funds Budgeted for Strategies to Meet the Goals in the SPSA	\$812,451.00

Other Federal, State, and Local Funds

List the additional Federal programs that the school is including in the schoolwide program. Adjust the table as needed. If the school is not operating a Title I schoolwide program this section is not applicable and may be deleted.

Federal Programs	Allocation (\$)
Title I	\$700,746.00
Title II	\$101,843.00
Title III	\$660.00
Title IV	\$9,202.00

Subtotal of additional federal funds included for this school: \$812,451.00

List the State and local programs that the school is including in the schoolwide program. Duplicate the table as needed.

State or Local Programs	Allocation (\$)
-------------------------	-----------------

Subtotal of state or local funds included for this school: \$

Total of federal, state, and/or local funds for this school: \$812,451.00

Budgeted Funds and Expenditures in this Plan

The tables below are provided to help the school track expenditures as they relate to funds budgeted to the school.

Funds Budgeted to the School by Funding Source

Funding Source	Amount	Balance
California Partnership Academies	89,265	89,265.00

Expenditures by Funding Source

Funding Source	Amount
Title I	700,746.00
Title II	101,843.00
Title III	660.00
Title IV	9,202.00

Expenditures by Budget Reference

Budget Reference	Amount
1000	349,385.00
2000	743.00
3000	85,773.00
4000	132,000.00
5000	244,550.00

Expenditures by Budget Reference and Funding Source

Budget Reference	Funding Source	Amount
1000	Title I	281,676.00
2000	Title I	743.00
3000	Title I	69,937.00
4000	Title I	132,000.00
5000	Title I	216,390.00

1000	Title II	64,709.00
3000	Title II	15,134.00
5000	Title II	22,000.00
5000	Title III	660.00
1000	Title IV	3,000.00
3000	Title IV	702.00
5000	Title IV	5,500.00

Expenditures by Goal

Goal Number Total Expenditures

Goal 1	229,259.00
Goal 2	206,120.00
Goal 3	307,334.00
Goal 4	69,738.00

School Site Council Membership

Name of Members

California Education Code describes the required composition of the School Site Council (SSC). The SSC shall be composed of the principal and representatives of: teachers selected by teachers at the school; other school personnel selected by other school personnel at the school; parents of pupils attending the school selected by such parents; and, in secondary schools, pupils selected by pupils attending the school. The current make-up of the SSC is as follows:

- 1 School Principal
- 4 Classroom Teachers
- 1 Other School Staff
- 2 Parent or Community Members
- 4 Secondary Students

Croig Lyon

Anabelle Ibarra

Alfred Galaviz

Leilani Pradis (Alternate)

Craig Lyon	Principal
Irma Avelar	Other School Staff
Cristina Plancarte	Classroom Teacher
Ronald Medeiros	Classroom Teacher
Flor Ortiz	Classroom Teacher
Lilian Vera	Parent or Community Member
Lizet Beltran	Parent or Community Member
John Reed (Alternate)	Parent or Community Member
Elisa Alba-Lucero	Secondary Student

Role

At elementary schools, the school site council must be constituted to ensure parity between (a) the principal, classroom teachers, and other school personnel, and (b) parents of students attending the school or other community members. Classroom teachers must comprise a majority of persons represented under section (a). At secondary schools there must be, in addition, equal numbers of parents or other community members selected by parents, and students. Members must be selected by their peer group.

Secondary Student

Secondary Student

Secondary Student

Instructions

The School Plan for Student Achievement (SPSA) is a strategic plan that maximizes the resources available to the school while minimizing duplication of effort with the ultimate goal of increasing student achievement. SPSA development should be aligned with and inform the Local Control and Accountability Plan process.

The SPSA consolidates all school-level planning efforts into one plan for programs funded through the consolidated application (ConApp), and for federal school improvement programs, including schoolwide programs, Comprehensive Support and Improvement (CSI), Targeted Support and Improvement (TSI), and Additional Targeted Support and Improvement (ATSI), pursuant to California Education Code (EC) Section 64001 and the Elementary and Secondary Education Act as amended by the Every Student Succeeds Act (ESSA). This template is designed to meet schoolwide program planning requirements. It also notes how to meet CSI, TSI, or ATSI requirements, as applicable.

California's ESSA State Plan supports the state's approach to improving student group performance through the utilization of federal resources. Schools use the SPSA to document their approach to maximizing the impact of federal investments in support of underserved students. The implementation of ESSA in California presents an opportunity for schools to innovate with their federally-funded programs and align them with the priority goals of the school and the LEA that are being realized under the state's Local Control Funding Formula (LCFF).

The LCFF provides schools and LEAs flexibility to design programs and provide services that meet the needs of students in order to achieve readiness for college, career, and lifelong learning. The SPSA planning process supports continuous cycles of action, reflection, and improvement. Consistent with EC 65001, the Schoolsite Council (SSC) is required to develop and annually review the SPSA, establish an annual budget, and make modifications to the plan that reflect changing needs and priorities, as applicable.

For questions related to specific sections of the template, please see instructions below:

Instructions: Linked Table of Contents

The SPSA template meets the requirements of schoolwide planning (SWP). Each section also contains a notation of how to meet CSI, TSI, or ATSI requirements.

Educational Partner Involvement

Goals, Strategies, & Proposed Expenditures

Planned Strategies/Activities

Annual Review and Update

Budget Summary

Appendix A: Plan Requirements for Title I Schoolwide Programs

Appendix B: Plan Requirements for Schools to Meet Federal School Improvement Planning Requirements

Appendix C: Select State and Federal Programs

For additional questions or technical assistance related to LEA and school planning, please contact the Local Agency Systems Support Office, at LCFF@cde.ca.gov.

For programmatic or policy questions regarding Title I schoolwide planning, please contact the local educational agency, or the CDE's Title I Policy and Program Guidance Office at TITLEI@cde.ca.gov.

For questions or technical assistance related to meeting federal school improvement planning requirements (for CSI, TSI, and ATSI), please contact the CDE's School Improvement and Support Office at SISO@cde.ca.gov.

Purpose and Description

Schools identified for Comprehensive Support and Improvement (CSI), Targeted Support and Improvement (TSI), or Additional Targeted Support and Improvement (ATSI) must respond to the following prompts. A school that has not been identified for CSI, TSI, or ATSI may delete the Purpose and Description prompts.

Purpose

Briefly describe the purpose of this plan by selecting from Schoolwide Program, Comprehensive Support and Improvement, Targeted Support and Improvement, or Additional Targeted Support and Improvement)

Description

Briefly describe the school's plan for effectively meeting ESSA requirements in alignment with the Local Control and Accountability Plan and other federal, state, and local programs.

Educational Partner Involvement

Meaningful involvement of parents, students, and other stakeholders is critical to the development of the SPSA and the budget process. Schools must share the SPSA with school site-level advisory groups, as applicable (e.g., English Learner Advisory committee, student advisory groups, tribes and tribal organizations present in the community, as appropriate, etc.) and seek input from these advisory groups in the development of the SPSA.

The Stakeholder Engagement process is an ongoing, annual process. Describe the process used to involve advisory committees, parents, students, school faculty and staff, and the community in the development of the SPSA and the annual review and update.

[This section meets the requirements for TSI and ATSI.]

[When completing this section for CSI, the LEA shall partner with the school in the development and implementation of this plan.]

Resource Inequities

Schools eligible for CSI or ATSI must identify resource inequities, which may include a review of LEAand school-level budgeting as a part of the required needs assessment. Identified resource inequities must be addressed through implementation of the CSI or ATSI plan. Briefly identify and describe any resource inequities identified as a result of the required needs assessment and summarize how the identified resource inequities are addressed in the SPSA.

[This section meets the requirements for CSI and ATSI. If the school is not identified for CSI or ATSI this section is not applicable and may be deleted.]

Goals, Strategies, Expenditures, & Annual Review

In this section a school provides a description of the annual goals to be achieved by the school. This section also includes descriptions of the specific planned strategies/activities a school will take to meet the identified goals, and a description of the expenditures required to implement the specific strategies and activities.

Goal

State the goal. A goal is a broad statement that describes the desired result to which all strategies/activities are directed. A goal answers the question: What is the school seeking to achieve?

It can be helpful to use a framework for writing goals such the S.M.A.R.T. approach. A S.M.A.R.T. goal is one that is **S**pecific, **M**easurable, **A**chievable, **R**ealistic, and **T**ime-bound. A level of specificity is needed in order to measure performance relative to the goal as well as to assess whether it is reasonably achievable. Including time constraints, such as milestone dates, ensures a realistic approach that supports student success.

A school may number the goals using the "Goal #" for ease of reference.

[When completing this section for CSI, TSI, and ATSI, improvement goals shall align to the goals, actions, and services in the LEA LCAP.]

Identified Need

Describe the basis for establishing the goal. The goal should be based upon an analysis of verifiable state data, including local and state indicator data from the California School Dashboard (Dashboard) and data from the School Accountability Report Card, including local data voluntarily collected by districts to measure pupil achievement.

[Completing this section fully addresses all relevant federal planning requirements]

Annual Measurable Outcomes

Identify the metric(s) and/or state indicator(s) that the school will use as a means of evaluating progress toward accomplishing the goal. A school may identify metrics for specific student groups. Include in the baseline column the most recent data associated with the metric or indicator available at the time of adoption of the SPSA. The most recent data associated with a metric or indicator includes data reported in the annual update of the SPSA. In the subsequent Expected Outcome column, identify the progress the school intends to make in the coming year.

[When completing this section for CSI the school must include school-level metrics related to the metrics that led to the school's identification.]

[When completing this section for TSI/ATSI the school must include metrics related to the specific student group(s) that led to the school's identification.]

Strategies/Activities

Describe the strategies and activities being provided to meet the described goal. A school may number the strategy/activity using the "Strategy/Activity #" for ease of reference.

Planned strategies/activities address the findings of the needs assessment consistent with state priorities and resource inequities, which may have been identified through a review of the local educational agency's budgeting, its local control and accountability plan, and school-level budgeting, if applicable.

[When completing this section for CSI, TSI, and ATSI, this plan shall include evidence-based interventions and align to the goals, actions, and services in the LEA LCAP.]

[When completing this section for CSI and ATSI, this plan shall address through implementation, identified resource inequities, which may have been identified through a review of LEA- and school-level budgeting.]

Students to be Served by this Strategy/Activity

Indicate in this box which students will benefit from the strategies/activities by indicating "All Students" or listing one or more specific student group(s) to be served.

[This section meets the requirements for CSI.]

[When completing this section for TSI and ATSI, at a minimum, the student groups to be served shall include the student groups that are consistently underperforming, for which the school received the TSI or ATSI designation. For TSI, a school may focus on all students or the student group(s) that led to identification based on the evidence-based interventions selected.]

Proposed Expenditures for this Strategy/Activity

For each strategy/activity, list the amount(s) and funding source(s) for the proposed expenditures for the school year to implement these strategies/activities. Specify the funding source(s) using one or more of the following: LCFF, Federal (if Federal, identify the Title and Part, as applicable), Other State, and/or Local.

Proposed expenditures that are included more than once in a SPSA should be indicated as a duplicated expenditure and include a reference to the goal and strategy/activity where the expenditure first appears in the SPSA. Pursuant to Education Code, Section 64001(g)(3)(C), proposed expenditures, based on the projected resource allocation from the governing board or governing body of the LEA, to address the findings of the needs assessment consistent with the state priorities including identifying resource inequities which may include a review of the LEA's budgeting, its LCAP, and school-level budgeting, if applicable.

[This section meets the requirements for CSI, TSI, and ATSI.]

[NOTE: Federal funds for CSI shall not be used in schools identified for TSI or ATSI. In addition, funds for CSI shall not be used to hire additional permanent staff.]

Annual Review

In the following Analysis prompts, identify any material differences between what was planned and what actually occurred as well as significant changes in strategies/activities and/ or expenditures from the prior year. This annual review and analysis should be the basis for decision-making and updates to the plan.

Analysis

Using actual outcome data, including state indicator data from the Dashboard, analyze whether the planned strategies/activities were effective in achieving the goal. Respond to the prompts as instructed. Respond to the following prompts relative to this goal. If the school is in the first year of implementing the goal the Annual Review section is not required and this section may be deleted.

- Describe the overall implementation of the strategies/activities and the overall effectiveness of the strategies/activities to achieve the articulated goal.
- Briefly describe any major differences between either/or the intended implementation or the budgeted expenditures to implement the strategies/activities to meet the articulated goal.
- Describe any changes that will be made to the goal, expected annual measurable outcomes, metrics/indicators, or strategies/activities to achieve this goal as a result of this analysis and analysis of the data provided in the Dashboard, as applicable. Identify where those changes can be found in the SPSA.

[When completing this section for CSI, TSI, or ATSI, any changes made to the goals, annual measurable outcomes, metrics/indicators, or strategies/activities, shall meet the CSI, TSI, or ATSI planning requirements. CSI, TSI, and ATSI planning requirements are listed under each section of the Instructions. For example, as a result of the Annual Review and Update, if changes are made to a goal(s), see the Goal section for CSI, TSI, and ATSI planning requirements.]

Budget Summary

In this section a school provides a brief summary of the funding allocated to the school through the ConApp and/or other funding sources as well as the total amount of funds for proposed expenditures described in the SPSA. The Budget Summary is required for schools funded through the ConApp and that receive federal funds for CSI. If the school is not operating a Title I schoolwide program this section is not applicable and may be deleted.

From its total allocation for CSI, the LEA may distribute funds across its schools that meet the criteria for CSI to support implementation of this plan. In addition, the LEA may retain a portion of its total allocation to support LEA-level expenditures that are directly related to serving schools eligible for CSI.

Budget Summary

A school receiving funds allocated through the ConApp should complete the Budget Summary as follows:

- Total Funds Provided to the School Through the Consolidated Application: This amount is the total amount of funding provided to the school through the ConApp for the school year. The school year means the fiscal year for which a SPSA is adopted or updated.
- Total Funds Budgeted for Strategies to Meet the Goals in the SPSA: This amount is the total of the proposed expenditures from all sources of funds associated with the strategies/activities reflected in the SPSA. To the extent strategies/activities and/or proposed expenditures are listed in the SPSA under more than one goal, the expenditures should be counted only once.

A school receiving federal funds for CSI should complete the Budget Summary as follows:

Total Federal Funds Provided to the School from the LEA for CSI: This amount is the total amount of funding provided to the school from the LEA.

[NOTE: Federal funds for CSI shall not be used in schools eligible for TSI or ATSI. In addition, funds for CSI shall not be used to hire additional permanent staff.]

Appendix A: Plan Requirements

Schoolwide Program Requirements

This School Plan for Student Achievement (SPSA) template meets the requirements of a schoolwide program plan. The requirements below are for planning reference.

A school that operates a schoolwide program and receives funds allocated through the ConApp is required to develop a SPSA. The SPSA, including proposed expenditures of funds allocated to the school through the ConApp, must be reviewed annually and updated by the SSC. The content of a SPSA must be aligned with school goals for improving student achievement.

Requirements for Development of the Plan

- I. The development of the SPSA shall include both of the following actions:
 - A. Administration of a comprehensive needs assessment that forms the basis of the school's goals contained in the SPSA.
 - 1. The comprehensive needs assessment of the entire school shall:
 - a. Include an analysis of verifiable state data, consistent with all state priorities as noted in Sections 52060 and 52066, and informed by all indicators described in Section 1111(c)(4)(B) of the federal Every Student Succeeds Act, including pupil performance against state-determined long-term goals. The school may include data voluntarily developed by districts to measure pupil outcomes (described in the Identified Need); and
 - b. Be based on academic achievement information about all students in the school, including all groups under §200.13(b)(7) and migratory children as defined in section 1309(2) of the ESEA, relative to the State's academic standards under §200.1 to—
 - Help the school understand the subjects and skills for which teaching and learning need to be improved; and
 - ii. Identify the specific academic needs of students and groups of students who are not yet achieving the State's academic standards; and
 - Assess the needs of the school relative to each of the components of the schoolwide program under §200.28.
 - iv. Develop the comprehensive needs assessment with the participation of individuals who will carry out the schoolwide program plan.
 - v. Document how it conducted the needs assessment, the results it obtained, and the conclusions it drew from those results.
 - B. Identification of the process for evaluating and monitoring the implementation of the SPSA and progress towards accomplishing the goals set forth in the SPSA (described in the Expected Annual Measurable Outcomes and Annual Review and Update).

Requirements for the Plan

- II. The SPSA shall include the following:
 - A. Goals set to improve pupil outcomes, including addressing the needs of student groups as identified through the needs assessment.

- B. Evidence-based strategies, actions, or services (described in Strategies and Activities)
 - 1. A description of the strategies that the school will be implementing to address school needs, including a description of how such strategies will-
 - a. provide opportunities for all children including each of the subgroups of students to meet the challenging state academic standards
 - b. use methods and instructional strategies that:
 - i. strengthen the academic program in the school,
 - ii. increase the amount and quality of learning time, and
 - iii. provide an enriched and accelerated curriculum, which may include programs, activities, and courses necessary to provide a well-rounded education.
 - c. Address the needs of all children in the school, but particularly the needs of those at risk of not meeting the challenging State academic standards, so that all students demonstrate at least proficiency on the State's academic standards through activities which may include:
 - i. strategies to improve students' skills outside the academic subject areas;
 - ii. preparation for and awareness of opportunities for postsecondary education and the workforce;
 - iii. implementation of a schoolwide tiered model to prevent and address problem behavior;
 - iv. professional development and other activities for teachers, paraprofessionals, and other school personnel to improve instruction and use of data; and
 - v. strategies for assisting preschool children in the transition from early childhood education programs to local elementary school programs.
- C. Proposed expenditures, based on the projected resource allocation from the governing board or body of the local educational agency (may include funds allocated via the ConApp, federal funds for CSI, any other state or local funds allocated to the school), to address the findings of the needs assessment consistent with the state priorities, including identifying resource inequities, which may include a review of the LEAs budgeting, it's LCAP, and school-level budgeting, if applicable (described in Proposed Expenditures and Budget Summary). Employees of the schoolwide program may be deemed funded by a single cost objective.
- D. A description of how the school will determine if school needs have been met (described in the Expected Annual Measurable Outcomes and the Annual Review and Update).
 - Annually evaluate the implementation of, and results achieved by, the schoolwide program, using data from the State's annual assessments and other indicators of academic achievement;
 - 2. Determine whether the schoolwide program has been effective in increasing the achievement of students in meeting the State's academic standards, particularly for those students who had been furthest from achieving the standards; and
 - 3. Revise the plan, as necessary, based on the results of the evaluation, to ensure continuous improvement of students in the schoolwide program.

- E. A description of how the school will ensure parental involvement in the planning, review, and improvement of the schoolwide program plan (described in Educational Partner Involvement and/or Strategies/Activities).
- F. A description of the activities the school will include to ensure that students who experience difficulty attaining proficient or advanced levels of academic achievement standards will be provided with effective, timely additional support, including measures to
 - 1. Ensure that those students' difficulties are identified on a timely basis; and
 - 2. Provide sufficient information on which to base effective assistance to those students.
- G. For an elementary school, a description of how the school will assist preschool students in the successful transition from early childhood programs to the school.
- H. A description of how the school will use resources to carry out these components (described in the Proposed Expenditures for Strategies/Activities).
- I. A description of any other activities and objectives as established by the SSC (described in the Strategies/Activities).

Authority Cited: S Title 34 of the Code of Federal Regulations (34 CFR), sections 200.25-26, and 200.29, and sections-1114(b)(7)(A)(i)-(iii) and 1118(b) of the ESEA. EC sections 6400 et. seq.

Appendix B:

Plan Requirements for School to Meet Federal School Improvement Planning Requirements

For questions or technical assistance related to meeting Federal School Improvement Planning Requirements, please contact the CDE's School Improvement and Support Office at SISO@cde.ca.gov.

Comprehensive Support and Improvement

The LEA shall partner with stakeholders (including principals and other school leaders, teachers, and parents) to locally develop and implement the CSI plan for the school to improve student outcomes, and specifically address the metrics that led to eligibility for CSI (Educational Partner Involvement).

The CSI plan shall:

- Be informed by all state indicators, including student performance against state-determined long-term goals (Goal, Identified Need, Expected Annual Measurable Outcomes, Annual Review and Update, as applicable);
- Include evidence-based interventions (Strategies/Activities, Annual Review and Update, as applicable) (For resources related to evidence-based interventions, see the U.S. Department of Education's "Using Evidence to Strengthen Education Investments" at https://www2.ed.gov/policy/elsec/leg/essa/guidanceuseseinvestment.pdf);
- 3. Be based on a school-level needs assessment (Goal, Identified Need, Expected Annual Measurable Outcomes, Annual Review and Update, as applicable); and
- 4. Identify resource inequities, which may include a review of LEA- and school-level budgeting, to be addressed through implementation of the CSI plan (Goal, Identified Need, Expected Annual Measurable Outcomes, Planned Strategies/Activities; and Annual Review and Update, as applicable).

Authority Cited: Sections 1003(e)(1)(A), 1003(i), 1111(c)(4)(B), and 1111(d)(1) of the ESSA.

Targeted Support and Improvement

In partnership with stakeholders (including principals and other school leaders, teachers, and parents) the school shall develop and implement a school-level TSI plan to improve student outcomes for each subgroup of students that was the subject of identification (Educational Partner Involvement).

The TSI plan shall:

- Be informed by all state indicators, including student performance against state-determined long-term goals (Goal, Identified Need, Expected Annual Measurable Outcomes, Annual Review and Update, as applicable); and
- Include evidence-based interventions (Planned Strategies/Activities, Annual Review and Update, as applicable). (For resources related to evidence-based interventions, see the U.S. Department of Education's "Using Evidence to Strengthen Education Investments" https://www2.ed.gov/policy/elsec/leg/essa/guidanceuseseinvestment.pdf.)

Authority Cited: Sections 1003(e)(1)(B), 1003(i), 1111(c)(4)(B) and 1111(d)(2) of the ESSA.

Additional Targeted Support and Improvement

A school identified for ATSI shall:

1. Identify resource inequities, which may include a review of LEA- and school-level budgeting, which will be addressed through implementation of its TSI plan (Goal, Identified Need, Expected Annual Measurable Outcomes, Planned Strategies/Activities, and Annual Review and Update, as applicable).

Authority Cited: Sections 1003(e)(1)(B), 1003(i), 1111(c)(4)(B), and 1111(d)(2)(c) of the ESSA.

Single School Districts and Charter Schools Identified for School Improvement

Single school districts (SSDs) or charter schools that are identified for CSI, TSI, or ATSI, shall develop a SPSA that addresses the applicable requirements above as a condition of receiving funds (EC Section 64001[a] as amended by Assembly Bill [AB] 716, effective January 1, 2019).

However, a SSD or a charter school may streamline the process by combining state and federal requirements into one document which may include the local control and accountability plan (LCAP) and all federal planning requirements, provided that the combined plan is able to demonstrate that the legal requirements for each of the plans is met (EC Section 52062[a] as amended by AB 716, effective January 1, 2019).

Planning requirements for single school districts and charter schools choosing to exercise this option are available in the LCAP Instructions.

Authority Cited: EC sections 52062(a) and 64001(a), both as amended by AB 716, effective January 1, 2019.

Appendix C: Select State and Federal Programs

For a list of active programs, please see the following links:

Programs included on the Consolidated Application: https://www.cde.ca.gov/fg/aa/co/
ESSA Title I, Part A: School Improvement: https://www.cde.ca.gov/fg/sw/t1/schoolsupport.asp
Available Funding: https://www.cde.ca.gov/fg/fo/af/

Developed by the California Department of Education, January 2019

Recommendations and Assurances

The School Site Council (SSC) recommends this school plan and proposed expenditures to the district governing board for approval and assures the board of the following:

- The SSC is correctly constituted and was formed in accordance with district governing board policy and state law.
- The SSC reviewed its responsibilities under state law and district governing board policies, including those board policies relating to material changes in the School Plan for Student Achievement (SPSA) requiring board approval.
- The SSC sought and considered all recommendations from the following stakeholders before adopting this plan:.
 - X English Learner Advisory Committee
 - X Department Advisory Committee
 - <u>X</u> Other Committees established by the school or district (Librarian, Link Crew, A.V.I.D. Migrant, Special Education, McKinney-Vento, and Technology)

The SSC reviewed the content requirements for school plans of programs included in this SPSA and believes all such content requirements have been met, including those found in district governing board policies and in the local educational agency plan.

This SPSA is based on a thorough analysis of student academic performance. The actions proposed herein form a sound, comprehensive, coordinated plan to reach stated school goals to improve student academic performance. This SPSA was adopted by the SSC at a public meeting on May 22. Attested:

Principal, Craig Lyon, on Monday, May 22, 2023, and SSC Chairperson, **Ronald Medeiros**, on Monday, May 22, 2023.

Craig Lyon	Ronald Medeiros
------------	-----------------



Title CUHS SPSA 2023-2024 Recommendations and Assurances

File name 2023-24 CUHS SPSA...- Google Docs.pdf

Document ID 37b46d7163adb737cd91fa0e9e524f6f7c5d8731

Audit trail date format MM / DD / YYYY

Status • Signed

Document History

O5 / 31 / 2023 Sent for signature to Craig L	yon (clyon@mycuhsd.org) and
--	-----------------------------

SENT 18:10:42 UTC-7 Ronald Medeiros (rmedeiros@mycuhsd.org) from

aapodaca@mycuhsd.org

IP: 207.62.102.82

\bigcirc	05 / 31 / 2023	Viewed by Craig Lyon (clyon@mycuhsd.org)
------------	----------------	--

VIEWED 22:35:57 UTC-7 IP: 98.145.21.69

SIGNED 22:36:08 UTC-7 IP: 98.145.21.69

Ob / 01 / 2023 Viewed by Ronald Medeiros (rmedeiros@mycuhsd.org)

VIEWED 09:54:48 UTC-7 IP: 207.62.102.76

SIGNED 09:55:02 UTC-7 IP: 207.62.102.76

7 06 / 01 / 2023 The document has been completed.

COMPLETED 09:55:02 UTC-7